Location Composition

Category	0-1.5 MI	1.5-3 MI	3-7 MI
2010 Population	24,903	60,355	210,278
2010 Households	11,343	25,088	87,255
2010 Group Quarters	574	5,377	5,351

Missionscape: Cultural Bridges				
#HHIds	%HHlds			
6,595	58%			
5,926	52%			
5,474	48%			
5,465	48%			
5,182	46%			
5,148	45%			
4,771	42%			
	6,595 5,926 5,474 5,465 5,182 5,148			

Getting Involved

This mission site is located in the North Central Region of the Alabama State Board of Missions. For more information about this need, contact the regional Church Planting Strategist: Otis Corbitt (ocorbitt@alsbom.org)

NOTES:

The Location Summary identifies the center of the smallest ring in the map above. The location data provides various types of identification to better describe the location. The GIS data can be used to map the location in Google maps or Google Earth.

The numbers in the Evangelscape communicate the most compelling reasons why this community needs churches and believers to intercede in missional prayer and activity. This community needs eternal transformation that only comes by way of the gospel and the working of the Holy Spirit.

Churchscape indicators reveal a snapshot of the extent of evangelical presence in the focus community.

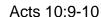
Location Composition: Listed are the total number of people and the total number of households corresponding to each of the three bands indicated on the map on page one.

Cultural bridges are those characteristics that could be used to build relationships with people in the lifestyle group. Various activities, interests, or opinions represented among the consumer behavior characteristics of the lifestyle group offer ways for believers to build relationships with people in the lifestyle group and through that relationship impact them for Christ.

Reaching Birmingham, Alabama

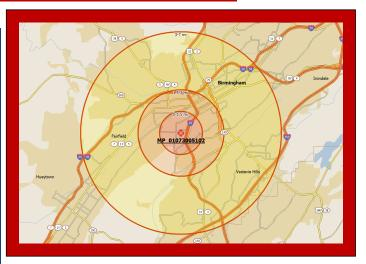
MISSION SITE DIGEST

Inside Location 1 Communities 2 Evangelscape 2 3 Lifestyles Churchscape 3 Composition 4 Missionscape 4 Notes 4



During the night a vision appeared to Paul: a Macedonian man was standing and with him. pleading "Cross over to Macedonia and help us!" After he had seen the vision, we immediately made efforts to set out for Macedonia, concluding that God had called us to evangelize them.





This location has been identified as one of the areas in Alabama in need of new ministries or new churches. This report has been written to assist you in gaining an understanding of where God has gathered concentrations of people in need of Him in order that your church can focus your efforts and resources where He is at work and the need is greatest. May this report assist your church in hearing God's invitation to join Him where He is calling.

Location Summary

Central Street Address 216 16th Ave SW

Zip Code 35211

State Region North Central Region

GIS Latitude 33.480600

GIS Longitude -86.836260

Sitescape Category Suburbscape

Sitescape Group Medium Suburbs



Top Community Types

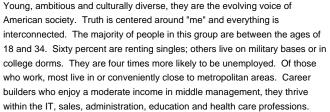


Households: 9,366 Percent: 82.56%

Urban Communities

The people are poor, struggling and largely single. Some are single parents with large families. Unemployment is double the national average. For the minority families in Urban Communities, struggling to balance priorities and budgets in a climate of institutional prejudice creates a lack of stability and control. Residing within major metropolitan cities and towns, most households live in apartments. Those who drive choose economy, import, and domestic cars or small trucks. This group finds employment within food and health services, education, retail, and the entertainment industry.

Aspiring Communities Young, ambitious and culturally diver American society. Truth is centered:



Households: 1,307 Percent: 11.52%



Households: 418 Percent: 3.68%

Working Communities

Most residents are high school educated; some have even been to college. Their education affords them lower middle incomes through blue collar jobs in manufacturing, construction, health services, retail, wholesale and food service that provide a stable household economy supporting personal and family pursuits in everyday life. This ethnically diverse mix of single and married homeowners dwells in densely populated areas and small-town suburbs. Adherence to traditional family values and resistance to authority are key aspects of their psychological nature.

Evangelscape: Spiritual Indicators

SPIRITUALITY INDICATOR	BAND HHLDS	BAND %
Unreached	8,040	70.88%
Religious but NOT Evangelical	3,348	29.51%
Spiritual but NOT Evangelical	459	4.04%
Non-Evangelical but NOT Interested	4,397	38.76%

Top Lifestyle Segments

African-American Neighborhoods (70% Unreached)

Young, working-class city dwellers make up African-American Neighborhoods. About three-quarters of the households are African-American and one in four adults is under 35 years old. This is an economically challenged area characterized by relatively high unemployment, low educational levels and single-parent families. A majority of residents have completed high school or some college, and most are earning their paychecks through jobs in health, education and food service.



Households: 4,576 Percent: 40.34%

Struggling City Centers

(68% Unreached)

Struggling City Centers consists of very low-income households living in city neighborhoods. Home to the highest concentration of African-Americans in the nation-nearly 90 percent of all households-the cluster faces hard economic challenges. One-third of households haven't finished high school, with a similar percentage containing single-parent families. One in five adults are under 35 years old and the median household income is only half the national average.



Households: 2,912 Percent: 25.67%

Getting By

(76% Unreached)

Getting By stands at the bottom rung of the socioeconomic ladder, a financially challenged cluster of young high school-educated and mainly African-American households where the median income is lowest in the nation. Much of the housing consists of older rowhouses and low-rise apartments worth less than half the national average. Located in dense neighborhoods, these single and single-parent minority households struggle with high unemployment and low paying jobs.



Households: 1,593 Percent: 14.04%

Churchscape: Religious Indicators

SPIRITUALITY INDICATOR	MI RING	RING %
Active Evangelical HHlds	2,486	21.92%
Inactive Evangelical HHlds	818	7.21%