Location Composition

Category	0-3 MI	3-7 MI	7-10 MI
2010 Population	5,208	1,797	1,539
2010 Households	2,631	844	702
2010 Group Quarters	222	49	0

Cultural Bridge	#HHIds	%HHlds
Home Personal Computer-HH Own	2,008	76%
HH Uses Computer For Internet/E-mail	1,529	58%
Watching Diet (Health/Weight)-Presently	1,451	55%
Controlling Diet		
McDonald's	1,442	55%
Reading Books	1,426	54%
Non-Presc-For Regular Headaches	1,354	51%
Voted in fed/state/local election	1,318	50%

Getting Involved

This mission site is located in the Northwest of the Baptist Convention of Iowa. For more information about this need, contact the regional Church Planting Strategist: Tim Lubinus (tlubinus@bciowa.org)

NOTES:

The Location Summary identifies the center of the smallest ring in the map above. The location data provides various types of identification to better describe the location. The GIS data can be used to map the location in Google maps or Google Earth.

The numbers in the Evangelscape communicate the most compelling reasons why this community needs churches and believers to intercede in missional prayer and activity. This community needs eternal transformation that only comes by way of the gospel and the working of the Holy Spirit.

Churchscape indicators reveal a snapshot of the extent of evangelical presence in the focus community. The last item in this section reveals how many churches are needed in order to have a minimum of one church for every 2000 hhlds (4000-5000 people).

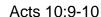
Location Composition: Listed are the total number of people and the total number of households corresponding to each of the three bands indicated on the map on page one.

Cultural bridges are those characteristics that could be used to build relationships with people in the lifestyle group. Various activities, interests, or opinions represented among the consumer behavior characteristics of the lifestyle group offer ways for believers to build relationships with people in the lifestyle group and through that relationship impact them for Christ.

Reaching Cherokee, Iowa

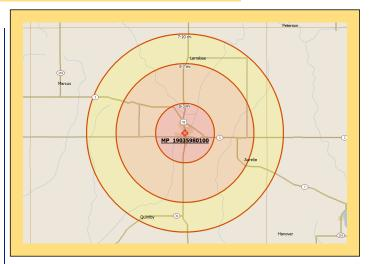
MISSION SITE DIGEST

Inside Location Communities 2 Evangelscape 2 3 Lifestyles 3 Churchscape Composition 4 Missionscape 4 Notes 4



During the night a vision appeared to Paul: a Macedonian man was standing and with pleading him. "Cross over to Macedonia and help us!" After he had seen the vision, we immediately made efforts to set out for Macedonia, concluding that God had called us to evangelize them.





This location has been identified as one of the areas in lowa in need of new ministries or new churches. This report has been written to assist you in gaining an understanding of where God has gathered concentrations of people in need of Him in order that your church can focus your efforts and resources where He is at work and the need is greatest. May this report assist your church in hearing God's invitation to join Him where He is calling.

Location Summary

Central Street Address	230 E Cedar St
Zip Code	51012
State Region	Northwest
GIS Latitude	42.752080
GIS Longitude	-95.547460
Sitescape Category	Townscape
Sitescape Group	Small Towns



Top Community Types

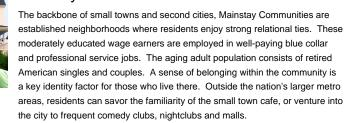


Households: 1,394 Percent: 52.98%

Working Communities

Most residents are high school educated; some have even been to college. Their education affords them lower middle incomes through blue collar jobs in manufacturing, construction, health services, retail, wholesale and food service that provide a stable household economy supporting personal and family pursuits in everyday life. This ethnically diverse mix of single and married homeowners dwells in densely populated areas and small-town suburbs. Adherence to traditional family values and resistance to authority are key aspects of their psychological nature.

Mainstay Communities







Households: 296 Percent: 11.25%

Upscale Communities

As the wealthiest households in the nation, upscale communities boast high household incomes, significant home values and top educational achievements. Households in these exclusive suburban neighborhoods are headed by predominantly white, college educated, Baby Boomer parents. Most work as executives and white collar professionals. They are active members of the community in business clubs, environmental groups and the arts. For upscale community households, disposable income is at a peak. These families enjoy large homes, comfortable lifestyles and shopping for the latest high-tech electronics.

Evangelscape: Spiritual Indicators

SPIRITUALITY INDICATOR	BAND HHLDS	BAND %
Unreached	1,739	66.1%
Religious but NOT Evangelical	350	13.31%
Spiritual but NOT Evangelical	333	12.67%
Non-Evangelical but NOT Interested	1,056	40.12%

Top Lifestyle Segments

Steadfast Conservatives

(69% Unreached)

A quietly aging cluster, Steadfast Conservatives is home to mature singles and couples living in midscale urban neighborhoods. Households tend to be white, high school-educated and middle class. Many have begun to empty-nest or are already filled with couples and singles aged 65 years or older. The seniority of many residents does have benefits in the workplace. They earn middle class incomes from skilled jobs in manufacturing, retail and health.



Households: 646 Percent: 24.55%

Working Rural Communities

(60% Unreached)

There's a grittiness to life in Working Rural Communities. In these older, industrial towns, aging residents hold skilled blue-collar jobs in manufacturing and construction. Most households are filled with empty-nesting couples, middle-aged families and single seniors. They reside in 40-year-old homes valued at below-average prices. Their inexpensive housing allows their middle-class incomes to go far in these predominantly Midwestern towns.



Households: 506 Percent: 19.23%

Professional Urbanites

(72% Unreached)

Professional Urbanites is a haven for aging singles and couples, an upper-middle-class retirement oasis in the metropolitan sprawl. With most residents over the age of 65, these households have already empty-nested, with their children having gone off to college and work. The adults in this cluster boast college degrees with above-average incomes as white-collar professionals and managers in retail, education and health care.



Households: 283 Percent: 10.76%

Churchscape: Religious Indicators

SPIRITUALITY INDICATOR	MI RING	RING %
Active Evangelical HHlds	391	14.88%
Inactive Evangelical HHlds	500	19.02%
# New Ministries/Churches Needed	1	