Location Composition

Category	0-3 MI	3-7 MI	7-10 MI
2010 Population	8,425	2,489	6,996
2010 Households	3,551	971	2,698
2010 Group Quarters	475	0	40

Missionscape: Cultural Bridges

Cultural Bridge	#HHIds	%HHlds
Home Personal Computer-HH Own	2,735	77%
HH Uses Computer For Internet/E-mail	2,066	58%
McDonald's	2,015	57%
Non-Presc-For Regular Headaches	1,886	53%
Reading Books	1,868	53%
Watching Diet (Health/Weight)-Presently	1,861	52%
Controlling Diet		
Voted in fed/state/local election	1,723	49%

Getting Involved

This mission site is located in the Southeast of the Baptist Convention of Iowa. For more information about this need, contact the regional Church Planting Strategist: Tim Lubinus (tlubinus@bciowa.org)

NOTES:

The Location Summary identifies the center of the smallest ring in the map above. The location data provides various types of identification to better describe the location. The GIS data can be used to map the location in Google maps or Google Earth.

The numbers in the Evangelscape communicate the most compelling reasons why this community needs churches and believers to intercede in missional prayer and activity. This community needs eternal transformation that only comes by way of the gospel and the working of the Holy Spirit.

Churchscape indicators reveal a snapshot of the extent of evangelical presence in the focus community. The last item in this section reveals how many churches are needed in order to have a minimum of one church for every 2000 hhlds (4000-5000 people).

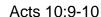
Location Composition: Listed are the total number of people and the total number of households corresponding to each of the three bands indicated on the map on page one.

Cultural bridges are those characteristics that could be used to build relationships with people in the lifestyle group. Various activities, interests, or opinions represented among the consumer behavior characteristics of the lifestyle group offer ways for believers to build relationships with people in the lifestyle group and through that relationship impact them for Christ.

Reaching Knoxville, Iowa

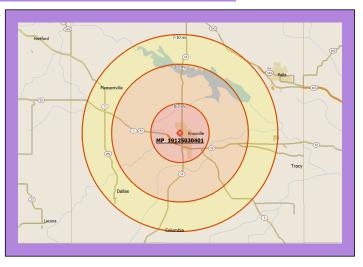
MISSION SITE DIGEST

Inside	
Location	1
Communities	2
Evangelscape	2
Lifestyles	3
Churchscape	3
Composition	4
Missionscape	4
Notes	4



During the night a appeared to vision Paul: a Macedonian man was standing and pleading with him. "Cross over to Macedonia and help us!" After he had seen the vision, we immediately made efforts to set out for Macedonia, concluding that God had called us to evangelize them.





This location has been identified as one of the areas in lowa in need of new ministries or new churches. This report has been written to assist you in gaining an understanding of where God has gathered concentrations of people in need of Him in order that your church can focus your efforts and resources where He is at work and the need is greatest. May this report assist your church in hearing God's invitation to join Him where He is calling.

Location Summary

Sitescape Category

Central Street Address 900-1098 W Jackson St
Zip Code 50138
State Region Southeast
GIS Latitude 41.331120
GIS Longitude -93.109310

Townscape

Sitescape Group Small Towns



Top Community Types

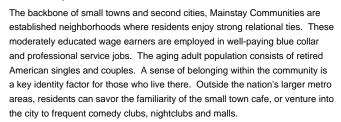


Households: 2,352 Percent: 66.23%

Working Communities

Most residents are high school educated; some have even been to college. Their education affords them lower middle incomes through blue collar jobs in manufacturing, construction, health services, retail, wholesale and food service that provide a stable household economy supporting personal and family pursuits in everyday life. This ethnically diverse mix of single and married homeowners dwells in densely populated areas and small-town suburbs. Adherence to traditional family values and resistance to authority are key aspects of their psychological nature.

Mainstay Communities



Households: 647 Percent: 18.22%



Households: 243 Percent: 6.84%

Country Communities

Land, family and community are central to the day-to-day lives of the people. They work hard to provide a steady, peaceful family life through farming, agriculture, education, mining and service industries. With low levels of education, these primarily white family households earn wages in the lower middle income bracket. Residents live in single-family homes, mobile homes or trailers in rural tracts and neighborhoods. Pickup trucks, sedans and compact cars are the most common vehicles of choice. More than two-thirds are middle-aged households who do not have children living at home.

Evangelscape: Spiritual Indicators

SPIRITUALITY INDICATOR	BAND HHLDS	BAND %
Unreached	2,341	65.93%
Religious but NOT Evangelical	467	13.15%
Spiritual but NOT Evangelical	445	12.52%
Non-Evangelical but NOT Interested	1,430	40.26%

Top Lifestyle Segments

Steadfast Conservatives

(69% Unreached)

A quietly aging cluster, Steadfast Conservatives is home to mature singles and couples living in midscale urban neighborhoods. Households tend to be white, high school-educated and middle class. Many have begun to empty-nest or are already filled with couples and singles aged 65 years or older. The seniority of many residents does have benefits in the workplace. They earn middle class incomes from skilled jobs in manufacturing, retail and health.



Households: 1,328 Percent: 37.4%

Working Rural Communities

(60% Unreached)

There's a grittiness to life in Working Rural Communities. In these older, industrial towns, aging residents hold skilled blue-collar jobs in manufacturing and construction. Most households are filled with empty-nesting couples, middle-aged families and single seniors. They reside in 40-year-old homes valued at below-average prices. Their inexpensive housing allows their middle-class incomes to go far in these predominantly Midwestern towns.



Households: 617 Percent: 17.38%

Family Convenience

(64% Unreached)

Family Convenience is a collection of sprawling families living in remote towns and military bases. Most of the households contain dual-income couples working at skilled blue-collar jobs in manufacturing and construction as well as in the military. Service families are six times as likely to live here than the general population. Despite moderate educations, the adults in this segment earn upper-middle incomes.



Households: 504 Percent: 14.19%

Churchscape: Religious Indicators

SPIRITUALITY INDICATOR	MI RING	RING %
Active Evangelical HHlds	531	14.95%
Inactive Evangelical HHlds	679	19.12%
# New Ministries/Churches Needed	2	