#### Composition of Zipcode 50103

Category	Zip Code
2010 Population	614
2010 Households	243
2010 Group Quarters	0

#### Missionscape: Cultural Bridges

NOTES:

Cultural Bridge	#HHIds	%HHIds
Home Personal Computer-HH Own	182	75%
HH Uses Computer For Internet/E-mail	152	62%
Watching Diet (Health/Weight)-Presently	146	60%
Controlling Diet		
Non-Presc-For Regular Headaches	140	58%
McDonald's	139	57%
Voted in fed/state/local election	134	55%
Card Games	121	50%

## Getting Informed

More zip information may be found on the MissionalCorps.org website and more specific data for each lifestyle segment may be accessed at the BCIOWA Missional Resources web page.

# Getting Involved

To learn more about this location, please contact Tim Lubinus (tlubinus@bciowa.org).

The Communities Summary identifies the top three types of communities in the zip code, the number of households, and the percent of the zip code. Communities are comprised of multiple lifestyle segments.

The Lifestyle Summary identifies the top six lifestyle segments in the zip code, the number of households, percent of the zip code households, and the percent of households that are unreached. Lifestyle Segments are individual groups of people with similar living preferences and patterns

The numbers in the Evangelscape communicate the most compelling reasons why this community needs churches and believers to intercede in missional prayer and activity. This community needs eternal transformation that only comes by way of the gospel and the working of the Holy Spirit.

Churchscape indicators reveal a snapshot of the extent of evangelical presence in the focus community.


Location Composition: Listed are the total number of people and the total number of households in the county.

Cultural bridges are those characteristics that could be used to build relationships with people in the lifestyle group. Various activities, interests, or opinions represented among the consumer behavior characteristics of the lifestyle group offer ways for believers to build relationships with people in the lifestyle group and through that relationship impact them for Christ.

Reaching Garden Grove, Iowa

### **MISSIONAL ZIPCODE DIGEST**

#### Zipcode 50103 Community Types



4

4

were

Inside

**Cultural Bridges** 

Rev. 5:9

And they sang a new

song, saying: "You are

worthy to take the scroll

and to open its seals,

tribe

because vou

every

and nation."

Notes

Households: 202 Percent: 83.13%




Households: 39 Percent: 16.05%



Households: 2 Percent: 0.82%







earners are employed in well-paying blue collar and professional service jobs. The aging adult population consists of retired American singles and couples. A sense of belonging within the community is a key identity factor for those who live there. Residents go into the city to visit clubs and malls.





neighborhoods.

Land, family and community are central to the day-to-day lives of the people in these farming and mining communities. They work hard to provide a steady, peaceful family life through farming, agriculture, education, mining and service industries. With low levels of education, these primarily white family households earn wages in the lower middle income bracket. Residents live in single-family homes, mobile homes or trailers in rural tracts and


#### Upscale Communities

As the wealthiest households in the nation, upscale communities boast high household incomes, significant home values and top educational achievements. Households in these exclusive suburban neighborhoods are headed by predominantly white, college educated, Baby Boom parents. Most adults work as executives and white collar professionals. They are active members of the community in business clubs, environmental groups and the arts.

#### Mainstay Communities

© Copyright 2014 by IICM and its data suppliers.

### Top Lifestyle Segments in Zipcode 50103





Households: 39 Percent: 16.05%

#### **Dream Weavers**

#### (72% Unreached)

Dream Weavers is home to well-off families living an affluent, suburban version of the American Dream. Ranked second in terms of wealth, they live in new-money subdivisions, possess high incomes, have college degrees and own large houses valued at more than twice the national average. Many households contain families with school-aged children-no segment has a higher rate of married residents-and more than half contain dual-income couples.

America's Farmlands Households: 202 Perc Unreached: 57%

Percent: 83.13%

With more than nine times the national average for farmers, America's Farmlands has the highest percentage of farmers in the nation. In these remote communities scattered across the nation, residents are likely to have high school diplomas and middle-class incomes. Many live in older, single-family homes on large plots of land. The population density in this segment is less than one-tenth the national average.



#### **Professional Urbanites**

(72% Unreached)

Professional Urbanites is a haven for aging singles and couples, an upper-middle-class retirement oasis in the metropolitan sprawl. With most residents over the age of 65, these households have already empty-nested, with their children having gone off to college and work. The adults in this cluster boast college degrees with above-average incomes as white-collar professionals and managers in retail, education and health care.

Households: 2 Percent: 0.82%

#### Evangelscape: Spiritual Indicators

SPIRITUALITY INDICATOR	ZIP HHLDS	ZIP %
Unreached	145	59.54%
Religious but NOT Evangelical	21	8.47%
Spiritual but NOT Evangelical	6	2.32%
Non-Evangelical but NOT Interested	118	48.76%

#### Churchscape: Religious Indicators

SPIRITUALITY INDICATOR	ZIP	ZIP %
Active Evangelical HHlds	25	10.15%
Inactive Evangelical HHIds	74	30.32%