Composition of Zipcode 50244

Category	Zip Code
2010 Population	1,771
2010 Households	713
2010 Group Quarters	0

Missionscape: Cultural Bridges

NOTES:

patterns

lifestyle segments.

Cultural Bridge	#HHIds	%HHIds
Home Personal Computer-HH Own	593	83%
HH Uses Computer For Internet/E-mail	497	70%
McDonald's	434	61%
Watching Diet (Health/Weight)-Presently	405	57%
Controlling Diet		
Non-Presc-For Regular Headaches	403	57%
Reading Books	383	54%
Voted in fed/state/local election	368	52%

Getting Informed

More zip information may be found on the MissionalCorps.org website and more specific data for each lifestyle segment may be accessed at the BCIOWA Missional Resources web page.

Getting Involved

To learn more about this location, please contact Tim Lubinus (tlubinus@bciowa.org).

The Lifestyle Summary identifies the top six lifestyle segments in the zip code, the number of households, percent of the zip code households, and the percent of households that are unreached. Lifestyle Segments are individual groups of people with similar living preferences and

The Communities Summary identifies the top three types of communities in the zip code, the

number of households, and the percent of the zip code. Communities are comprised of multiple

The numbers in the Evangelscape communicate the most compelling reasons why this community needs churches and believers to intercede in missional prayer and activity. This community needs eternal transformation that only comes by way of the gospel and the working of the Holy Spirit.

Churchscape indicators reveal a snapshot of the extent of evangelical presence in the focus community.

Location Composition: Listed are the total number of people and the total number of households in the county.

Cultural bridges are those characteristics that could be used to build relationships with people in the lifestyle group. Various activities, interests, or opinions represented among the consumer behavior characteristics of the lifestyle group offer ways for believers to build relationships with people in the lifestyle group and through that relationship impact them for Christ.

Reaching Slater, Iowa

Inside

Cultural Bridges

Rev. 5:9

And they sang a new

song, saying: "You are

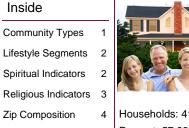
worthy to take the scroll

and to open its seals,

Notes

MISSIONAL ZIPCODE DIGEST

Zipcode 50244 Community Types



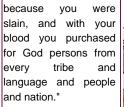
4

4

Households: 413 Percent: 57.92%



Households: 110 Percent: 15.43%



Households: 100 Percent: 14.03%







Mainstay Communities The backbone of small towns and second cities,

Mainstay Communities are established neighborhoods where residents enjoy strong relational ties. These moderately educated wage earners are employed in well-paying blue collar and professional service jobs. The aging adult population consists of retired American singles and couples. A sense of belonging within the community is a key identity factor for those who live there. Residents go into the city to visit clubs and malls.

Upscale Communities

As the wealthiest households in the nation, upscale communities boast high household incomes, significant home values and top educational achievements. Households in these exclusive suburban neighborhoods are headed by predominantly white, college educated, Baby Boom parents. Most adults work as executives and white collar professionals. They are active members of the community in business clubs, environmental groups and the arts.

Working Communities

Most residents of Working Communities are high school educated. Some have even been to college. Their education affords them lower middle incomes through blue collar jobs in manufacturing, construction, health services, retail, wholesale and food service. These jobs provide a stable household economy supporting personal and family pursuits in everyday life. This ethnically diverse mix of single and married homeowners dwells in densely populated areas and small-town suburbs.



© Copyright 2014 by IICM and its data suppliers.

(64% Unreached)

Top Lifestyle Segments in Zipcode 50244



Family Convenience

Family Convenience is a collection of sprawling families living in remote towns and military bases. Most of the households contain dual-income couples working at skilled blue-collar jobs in manufacturing and construction as well as in the military. Service families are six times as likely to live here than the general population. Despite moderate educations, the adults in this segment earn upper-middle incomes.

Households: 257 Percent: 36.04%



Households: 129 Percent: 18.09%

Prime Middle America

(65% Unreached)

Prime Middle America features a mix of couples and families living in both small towns and mid-sized cities in the South and Northwest. Younger than average and upper-middle-class in status, these predominantly white dual-income households have well-paying blue-collar and white-collar jobs in transportation, manufacturing and public administration. Most of the households own their own homes and are nearly twice as likely to live in mobile homes.

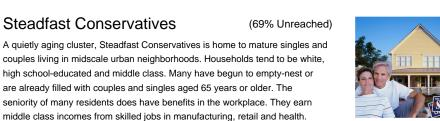
Moderate Conventionalists

Steadfast Conservatives

With many key demographic measures close to the national average-including age, income and education- members of Moderate Conventionalists epitomize average Americans. Scattered throughout second-tier cities in the Midwest and West Coast, these singles and couples tend to live in modest homes, semi-detached houses and apartments. Most have completed high school or some college and hold well-paying blue-collar and white-collar jobs.



Households: 51 Percent: 7.15%



Households: 49 Percent: 6.87%



Urban Commuter Families

(67% Unreached)

Not all families have fled the nation's cities for the far-out suburbs. In Urban Commuter Families, Baby Boomer families and couples are content to live in comfortable, single detached homes in city neighborhoods on the metro fringe. Many of these upscale, college-educated households contain dual-income couples who put in long hours as professionals and managers in retail, health care and education services.

Households: 76 Percent: 10.66%

Industrious Country Living

Found in remote towns and villages across the country, Industrious Country Living consists of hard-working couples and families who earn their living from manufacturing, construction, retail and wholesale trades and home businesses. They're predominantly white, high school educated and owners of relatively new homes. They earn respectable incomes with one in three households earning more than \$75,000 per year.

(68% Unreached)

(67% Unreached)

Households: 35 Percent: 4.91%

Evangelscape: Spiritual Indicators

SPIRITUALITY INDICATOR	ZIP HHLDS	ZIP %
Unreached	467	65.5%
Religious but NOT Evangelical	79	11.13%
Spiritual but NOT Evangelical	98	13.68%
Non-Evangelical but NOT Interested	290	40.7%

Churchscape: Religious Indicators

SPIRITUALITY INDICATOR	ZIP	ZIP %
Active Evangelical HHlds	69	9.73%
Inactive Evangelical HHlds	177	24.77%