# Composition of Zipcode 52041

Category	Zip Code
2010 Population	1,581
2010 Households	608
2010 Group Quarters	0

### Missionscape: Cultural Bridges

NOTES

Cultural Bridge	#HHIds	%HHIds
Home Personal Computer-HH Own	461	76%
HH Uses Computer For Internet/E-mail	363	60%
McDonald's	354	58%
Non-Presc-For Regular Headaches	338	56%
Watching Diet (Health/Weight)-Presently	336	55%
Controlling Diet		
Voted in fed/state/local election	315	52%
Reading Books	299	49%

# Getting Informed

More zip information may be found on the MissionalCorps.org website and more specific data for each lifestyle segment may be accessed at the BCIOWA Missional Resources web page.

# Getting Involved

To learn more about this location, please contact Tim Lubinus (tlubinus@bciowa.org).

number of households, and the percent of the zip code. Communities are comprised of multiple lifestyle segments. The Lifestyle Summary identifies the top six lifestyle segments in the zip code, the number of

The Communities Summary identifies the top three types of communities in the zip code, the

households, percent of the zip code households, and the percent of households that are unreached. Lifestyle Segments are individual groups of people with similar living preferences and patterns

The numbers in the Evangelscape communicate the most compelling reasons why this community needs churches and believers to intercede in missional prayer and activity. This community needs eternal transformation that only comes by way of the gospel and the working of the Holy Spirit.

Churchscape indicators reveal a snapshot of the extent of evangelical presence in the focus community.

Location Composition: Listed are the total number of people and the total number of households in the county.

Cultural bridges are those characteristics that could be used to build relationships with people in the lifestyle group. Various activities, interests, or opinions represented among the consumer behavior characteristics of the lifestyle group offer ways for believers to build relationships with people in the lifestyle group and through that relationship impact them for Christ.

© Copyright 2014 by IICM and its data suppliers.

Reaching Earlville, Iowa

# **MISSIONAL ZIPCODE DIGEST**

# Zipcode 52041 Community Types



Land, family and community are central to the day-to-day lives of the people in these farming and mining communities. They work hard to provide a steady, peaceful family life through farming, agriculture, education, mining and service industries. With low levels of education, these primarily white family households earn wages in the lower middle income bracket. Residents live in single-family homes, mobile homes or trailers in rural tracts and neiahborhoods.

# Working Communities

Most residents of Working Communities are high school educated. Some have even been to college. Their education affords them lower middle incomes through blue collar jobs in manufacturing, construction, health services, retail, wholesale and food service. These jobs provide a stable household economy supporting personal and family pursuits in everyday life. This ethnically diverse mix of single and married homeowners dwells in densely populated areas and small-town suburbs.

### Mainstay Communities

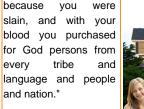
The backbone of small towns and second cities, Mainstay Communities are established neighborhoods where residents enjoy strong relational ties. These moderately educated wage earners are employed in well-paying blue collar and professional service jobs. The aging adult population consists of retired American singles and couples. A sense of belonging within the community is a key identity factor for those who live there. Residents go into the city to visit clubs and malls.

#### Community Types Lifestyle Segments Spiritual Indicators 2 Religious Indicators 3 **Zip Composition** Households: 276 4 **Cultural Bridges** 4 Notes 4

Inside



song, saying: "You are Households: 226





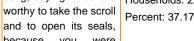


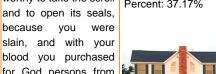
Percent: 37.17%



Households: 76 Percent: 12.5%







(69% Unreached)

(57% Unreached)

# Top Lifestyle Segments in Zipcode 52041



### Steadfast Conservatives

America's Farmlands

A quietly aging cluster, Steadfast Conservatives is home to mature singles and couples living in midscale urban neighborhoods. Households tend to be white, high school-educated and middle class. Many have begun to empty-nest or are already filled with couples and singles aged 65 years or older. The seniority of many residents does have benefits in the workplace. They earn middle class incomes from skilled jobs in manufacturing, retail and health.

Households: 226 Percent: 37.17%



# Farmlands has the highest percentage of farmers in the nation. In these remote communities scattered across the nation, residents are likely to have

high school diplomas and middle-class incomes. Many live in older, single-family homes on large plots of land. The population density in this segment is less than one-tenth the national average.

With more than nine times the national average for farmers, America's

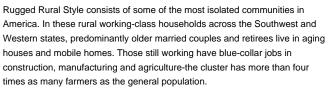
## Industrious Country Living

Found in remote towns and villages across the country, Industrious Country Living consists of hard-working couples and families who earn their living from manufacturing, construction, retail and wholesale trades and home businesses. They're predominantly white, high school educated and owners of relatively new homes. They earn respectable incomes with one in three households earning more than \$75,000 per year.

# Rugged Rural Style

(58% Unreached)

(68% Unreached)





Households: 27 Percent: 4.44%

Households: 46

Percent: 7.57%



Family Convenience

#### (64% Unreached)

Family Convenience is a collection of sprawling families living in remote towns and military bases. Most of the households contain dual-income couples working at skilled blue-collar jobs in manufacturing and construction as well as in the military. Service families are six times as likely to live here than the general population. Despite moderate educations, the adults in this segment earn upper-middle incomes.

Households: 76 Percent: 12.5%

Households: 214

Percent: 35.2%

# Rural Southern Living

(59% Unreached)

Scattered in sparsely settled communities across the South, the households in Rural Southern Living consist of young, predominantly white couples and families with lower-middle-class lifestyles. No segment has more residents living in mobile homes with more than half the households living in manufactured housing. The adults are high school educated and work at blue-collar jobs in manufacturing, construction and transportation.



Households: 12 Percent: 1.97%

## Evangelscape: Spiritual Indicators

SPIRITUALITY INDICATOR	ZIP HHLDS	ZIP %
Unreached	383	63.03%
Religious but NOT Evangelical	68	11.26%
Spiritual but NOT Evangelical	50	8.23%
Non-Evangelical but NOT Interested	265	43.55%

### Churchscape: Religious Indicators

SPIRITUALITY INDICATOR	ZIP	ZIP %
Active Evangelical HHIds	21	3.48%
Inactive Evangelical HHlds	204	33.49%