Location	Compo	sition
----------	-------	--------

Category	0-1.5 MI	1.5-3 MI	3-7 MI
2010 Population	13,333	25,217	45,071
2010 Households	5,543	11,018	18,264
2010 Group Quarters	121	600	1,766

# Missionscape: Cultural Bridges

Cultural Bridge	#HHIds	%HHIds	
Home Personal Computer-HH Own	4,116	74%	
McDonald's	3,170	57%	
HH Uses Computer For Internet/E-mail	3,140	57%	
Watching Diet (Health/Weight)-Presently	2,890	52%	
Controlling Diet			
Reading Books	2,874	52%	
Non-Presc-For Regular Headaches	2,834	51%	
Heartburn/Indigestion Aids/Anti-Nausea-Use	2,731	49%	

#### Getting Involved

This mission site is located in the Region Three of the Baptist State Convention of Michigan. For more information about this need, contact the regional Church Planting Strategist: convention office (info@bscm.org)

#### NOTES:

The Location Summary identifies the center of the smallest ring in the map above. The location data provides various types of identification to better describe the location. The GIS data can be used to map the location in Google maps or Google Earth.

The numbers in the Evangelscape communicate the most compelling reasons why this community needs churches and believers to intercede in missional prayer and activity. This community needs eternal transformation that only comes by way of the gospel and the working of the Holy Spirit.

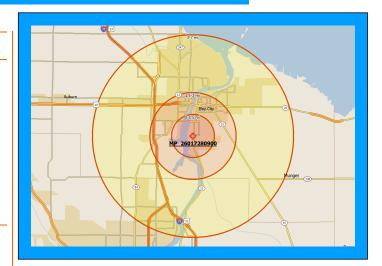
Churchscape indicators reveal a snapshot of the extent of evangelical presence in the focus community. The last item in this section reveals how many churches are needed in order to have a minimum of one church for every 2000 hhlds (4000-5000 people).

Location Composition: Listed are the total number of people and the total number of households corresponding to each of the three bands indicated on the map on page one.

Cultural bridges are those characteristics that could be used to build relationships with people in the lifestyle group. Various activities, interests, or opinions represented among the consumer behavior characteristics of the lifestyle group offer ways for believers to build relationships with people in the lifestyle group and through that relationship impact them for Christ. Reaching Bay City, Michigan

# **MISSION SITE DIGEST**





# Acts 10:9-10

During the night a appeared to vision Paul: a Macedonian man was standing and pleading with him. "Cross over to Macedonia and help us!" After he had seen the vision, we immediately made efforts to set out for Macedonia, concluding that God had called us to evangelize them.

In partnership with: Intercultural Institute for Contextual Ministry www.ijcm.net This location has been identified as one of the areas in Michigan in need of new ministries or new churches. This report has been written to assist you in gaining an understanding of where God has gathered concentrations of people in need of Him in order that your church can focus your efforts and resources where He is at work and the need is greatest. May this report assist your church in hearing God's invitation to join Him where He is calling.

### Location Summary

Central Street Address	406-502 Cass Ave
Zip Code	48708
State Region	Region Three
GIS Latitude	43.565690
GIS Longitude	-83.897530
Sitescape Category	Suburbscape
Sitescape Group	Medium Suburbs



# **Top Lifestyle Segments**

# Steadfast Conservatives

#### (69% Unreached)

A guietly aging cluster, Steadfast Conservatives is home to mature singles and couples living in midscale urban neighborhoods. Households tend to be white, high school-educated and middle class. Many have begun to empty-nest or are already filled with couples and singles aged 65 years or older. The seniority of many residents does have benefits in the workplace. They earn middle class incomes from skilled jobs in manufacturing, retail and health.

# **Urban Commuter Families**

### (67% Unreached)

Not all families have fled the nation's cities for the far-out suburbs. In Urban Commuter Families. Baby Boomer families and couples are content to live in comfortable, single detached homes in city neighborhoods on the metro fringe. Many of these upscale, college-educated households contain dual-income couples who put in long hours as professionals and managers in retail, health care and education services.

# Small-city Endeavors

Small-city Endeavors has a split personality, reflecting the cluster's mix of young and old, singles, families and single parent households. In these diverse working-class communities concentrated primarily in the Midwest, newcomers share blocks with longtime residents, drawn to the affordable housing and short commutes to work. Many of the adults never went beyond high school, and the employment base largely consists of low-wage blue-collar jobs.



Households: 568 Percent: 10.25%

**RING %** 

23.84%



Top Community Types

# Working Communities

Most residents are high school educated; some have even been to college. Their education affords them lower middle incomes through blue collar jobs in manufacturing, construction, health services, retail, wholesale and food service that provide a stable household economy supporting personal and family pursuits in everyday life. This ethnically diverse mix of single and married homeowners dwells in densely populated areas and small-town suburbs. Adherence to traditional family values and resistance to authority are key aspects of their psychological nature.

Households: 4,088 Percent: 73.74%

# Upscale Communities

As the wealthiest households in the nation, upscale communities boast high household incomes, significant home values and top educational achievements. Households in these exclusive suburban neighborhoods are headed by predominantly white, college educated, Baby Boomer parents. Most work as executives and white collar professionals. They are active members of the community in business clubs, environmental groups and the arts. For upscale community households, disposable income is at a peak. These families enjoy large homes, comfortable lifestyles and shopping for the latest high-tech electronics.

Households: 692 Percent: 12,48%



# Urban Communities

The people are poor, struggling and largely single. Some are single parents with large families. Unemployment is double the national average. For the minority families in Urban Communities, struggling to balance priorities and budgets in a climate of institutional prejudice creates a lack of stability and control. Residing within major metropolitan cities and towns, most households live in apartments. Those who drive choose economy, import, and domestic cars or small trucks. This group finds employment within food and health services, education, retail, and the entertainment industry.

Households: 489 Percent: 8.82%

# Evangelscape: Spiritual Indicators

Copyright 2012 by the Intercultural Institute for Contextual Ministry

SPIRITUALITY INDICATOR	BAND HHLDS	BAND %
Unreached	3,780	68.19%
Religious but NOT Evangelical	920	16.59%
Spiritual but NOT Evangelical	559	10.09%
Non-Evangelical but NOT Interested	2,301	41.51%



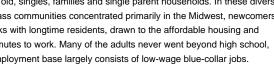
Households: 3,280

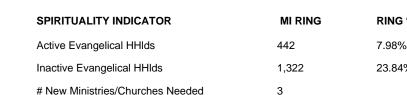
Percent: 59.16%



Households: 640

(67% Unreached





Churchscape: Religious Indicators