Location Composition

Category	0-0.5 MI	0.5-1.5 MI	1.5-3 MI
2010 Population	6,700	43,110	116,696
2010 Households	1,811	12,604	37,644
2010 Group Quarters	14	145	3,124

Missionscape: Cult	ural Bridges
--------------------	--------------

Cultural Bridge	#HHIds	%HHIds
Home Personal Computer-HH Own	1,105	61%
McDonald's	1,024	57%
Urban Contemporary	957	53%
Watching Diet (Health/Weight)-Presently	936	52%
Controlling Diet		
Reading Books	838	46%
Heartburn/Indigestion Aids/Anti-Nausea-Use	826	46%
Non-Presc-For Regular Headaches	797	44%

Getting Involved

This mission site is located in the Region Five of the Baptist State Convention of Michigan. For more information about this need, contact the regional Church Planting Strategist: convention office (info@bscm.org)

NOTES:

The Location Summary identifies the center of the smallest ring in the map above. The location data provides various types of identification to better describe the location. The GIS data can be used to map the location in Google maps or Google Earth.

The numbers in the Evangelscape communicate the most compelling reasons why this community needs churches and believers to intercede in missional prayer and activity. This community needs eternal transformation that only comes by way of the gospel and the working of the Holy Spirit.

Churchscape indicators reveal a snapshot of the extent of evangelical presence in the focus community. The last item in this section reveals how many churches are needed in order to have a minimum of one church for every 2000 hhlds (4000-5000 people).

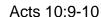
Location Composition: Listed are the total number of people and the total number of households corresponding to each of the three bands indicated on the map on page one.

Cultural bridges are those characteristics that could be used to build relationships with people in the lifestyle group. Various activities, interests, or opinions represented among the consumer behavior characteristics of the lifestyle group offer ways for believers to build relationships with people in the lifestyle group and through that relationship impact them for Christ.

Reaching Detroit, Michigan

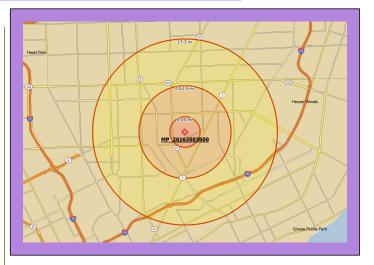
MISSION SITE DIGEST

Inside	
Location	1
Communities	2
Evangelscape	2
Lifestyles	3
Churchscape	3
Composition	4
Missionscape	4
Notes	4



During the night a appeared to vision Paul: a Macedonian man was standing and pleading with him. "Cross over to Macedonia and help us!" After he had seen the vision, we immediately made efforts to set out for Macedonia, concluding that God had called us to evangelize them.





This location has been identified as one of the areas in Michigan in need of new ministries or new churches. This report has been written to assist you in gaining an understanding of where God has gathered concentrations of people in need of Him in order that your church can focus your efforts and resources where He is at work and the need is greatest. May this report assist your church in hearing God's invitation to join Him where He is calling.

Location Summary

Central Street Address 17335 Barlow Ave
Zip Code 48205
State Region Region Five
GIS Latitude 42.425520
GIS Longitude -82.995830
Sitescape Category Cityscape

Sitescape Group Small Cities



Top Community Types

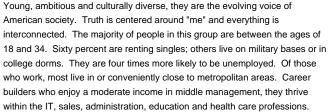


Households: 1,412 Percent: 78.01%

Urban Communities

The people are poor, struggling and largely single. Some are single parents with large families. Unemployment is double the national average. For the minority families in Urban Communities, struggling to balance priorities and budgets in a climate of institutional prejudice creates a lack of stability and control. Residing within major metropolitan cities and towns, most households live in apartments. Those who drive choose economy, import, and domestic cars or small trucks. This group finds employment within food and health services, education, retail, and the entertainment industry.

Aspiring Communities Young, ambitious and culturally diver





Households: 367 Percent: 20.28%



Households: 16 Percent: 0.88%

Mainstay Communities

The backbone of small towns and second cities, Mainstay Communities are established neighborhoods where residents enjoy strong relational ties. These moderately educated wage earners are employed in well-paying blue collar and professional service jobs. The aging adult population consists of retired American singles and couples. A sense of belonging within the community is a key identity factor for those who live there. Outside the nation's larger metro areas, residents can savor the familiarity of the small town cafe, or venture into the city to frequent comedy clubs, nightclubs and malls.

Top Lifestyle Segments

Struggling City Centers

(68% Unreached)

Struggling City Centers consists of very low-income households living in city neighborhoods. Home to the highest concentration of African-Americans in the nation-nearly 90 percent of all households-the cluster faces hard economic challenges. One-third of households haven't finished high school, with a similar percentage containing single-parent families. One in five adults are under 35 years old and the median household income is only half the national average.



Households: 1,117 Percent: 61.71%

Minority Metro Communities

(74% Unreached)

Minority Metro Communities reflects the nation's growing African-American middle class. With nearly three-quarters of the residents African-American and half the households earning more than \$50,000, this cluster is a testament to high educational achievement and professional employment among African-Americans. Concentrated in inner-ring suburbs, these households earn above-average incomes from a mix of service industry and white-collar jobs.



Households: 367 Percent: 20.28%

African-American Neighborhoods (70% Unreached)

Young, working-class city dwellers make up African-American Neighborhoods. About three-quarters of the households are African-American and one in four adults is under 35 years old. This is an economically challenged area characterized by relatively high unemployment, low educational levels and single-parent families. A majority of residents have completed high school or some college, and most are earning their paychecks through jobs in health, education and food service.



Households: 158 Percent: 8.73%

Evangelscape: Spiritual Indicators

SPIRITUALITY INDICATOR	BAND HHLDS	BAND %
Unreached	1,262	69.67%
Religious but NOT Evangelical	527	29.08%
Spiritual but NOT Evangelical	42	2.34%
Non-Evangelical but NOT Interested	755	41.71%

Churchscape: Religious Indicators

SPIRITUALITY INDICATOR	MI RING	RING %
Active Evangelical HHlds	206	11.39%
Inactive Evangelical HHlds	342	18.89%
# New Ministries/Churches Needed	1	