Location Composition

Category	0-3 MI	3-7 MI	7-10 MI
2010 Population	3,297	7,957	10,043
2010 Households	1,256	3,012	3,444
2010 Group Quarters	110	48	758

M	lissionscap	e: Cultural	Bridges
---	-------------	-------------	---------

Cultural Bridge	#HHIds	%HHlds
Home Personal Computer-HH Own	941	75%
McDonald's	738	59%
HH Uses Computer For Internet/E-mail	718	57%
Non-Presc-For Regular Headaches	694	55%
Reading Books	656	52%
Watching Diet (Health/Weight)-Presently	656	52%
Controlling Diet		
Heartburn/Indigestion Aids/Anti-Nausea-Use	597	48%

Getting Involved

This mission site is located in the Region Two of the Baptist State Convention of Michigan. For more information about this need, contact the regional Church Planting Strategist: convention office (info@bscm.org)

NOTES:

The Location Summary identifies the center of the smallest ring in the map above. The location data provides various types of identification to better describe the location. The GIS data can be used to map the location in Google maps or Google Earth.

The numbers in the Evangelscape communicate the most compelling reasons why this community needs churches and believers to intercede in missional prayer and activity. This community needs eternal transformation that only comes by way of the gospel and the working of the Holy Spirit.

Churchscape indicators reveal a snapshot of the extent of evangelical presence in the focus community. The last item in this section reveals how many churches are needed in order to have a minimum of one church for every 2000 hhlds (4000-5000 people).

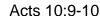
Location Composition: Listed are the total number of people and the total number of households corresponding to each of the three bands indicated on the map on page one.

Cultural bridges are those characteristics that could be used to build relationships with people in the lifestyle group. Various activities, interests, or opinions represented among the consumer behavior characteristics of the lifestyle group offer ways for believers to build relationships with people in the lifestyle group and through that relationship impact them for Christ.

Reaching Stanton, Michigan

MISSION SITE DIGEST

Inside Location 1 Communities 2 Evangelscape 2 Lifestyles 3 Churchscape 3 Composition 4 Missionscape 4

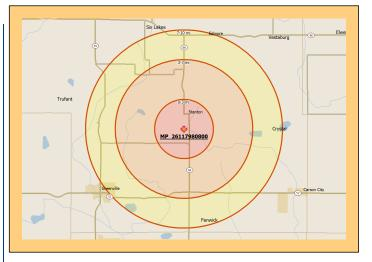


4

Notes

During the night a vision appeared to Paul: a Macedonian man was standing and with pleading him. "Cross over to Macedonia and help us!" After he had seen the vision, we immediately made efforts to set out for Macedonia, concluding that God had called us to evangelize them.





This location has been identified as one of the areas in Michigan in need of new ministries or new churches. This report has been written to assist you in gaining an understanding of where God has gathered concentrations of people in need of Him in order that your church can focus your efforts and resources where He is at work and the need is greatest. May this report assist your church in hearing God's invitation to join Him where He is calling.

Location Summary

Central Street Address 285-371 E Colby Rd
Zip Code 48888
State Region Region Two
GIS Latitude 43.264450
GIS Longitude -85.066800

Sitescape Category Townscape
Sitescape Group Small Towns



Top Community Types

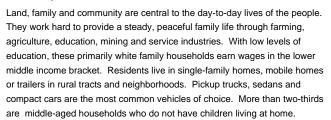


Households: 506 Percent: 40.35%

Working Communities

Most residents are high school educated; some have even been to college. Their education affords them lower middle incomes through blue collar jobs in manufacturing, construction, health services, retail, wholesale and food service that provide a stable household economy supporting personal and family pursuits in everyday life. This ethnically diverse mix of single and married homeowners dwells in densely populated areas and small-town suburbs. Adherence to traditional family values and resistance to authority are key aspects of their psychological nature.

Country Communities



Households: 480 Percent: 38.28%



Households: 139 Percent: 11.08%

Mainstay Communities

The backbone of small towns and second cities, Mainstay Communities are established neighborhoods where residents enjoy strong relational ties. These moderately educated wage earners are employed in well-paying blue collar and professional service jobs. The aging adult population consists of retired American singles and couples. A sense of belonging within the community is a key identity factor for those who live there. Outside the nation's larger metro areas, residents can savor the familiarity of the small town cafe, or venture into the city to frequent comedy clubs, nightclubs and malls.

Evangelscape: Spiritual Indicators

SPIRITUALITY INDICATOR	BAND HHLDS	BAND %
Unreached	830	66.09%
Religious but NOT Evangelical	157	12.52%
Spiritual but NOT Evangelical	177	14.06%
Non-Evangelical but NOT Interested	496	39.51%

Top Lifestyle Segments

Steadfast Conservatives

(69% Unreached)

A quietly aging cluster, Steadfast Conservatives is home to mature singles and couples living in midscale urban neighborhoods. Households tend to be white, high school-educated and middle class. Many have begun to empty-nest or are already filled with couples and singles aged 65 years or older. The seniority of many residents does have benefits in the workplace. They earn middle class incomes from skilled jobs in manufacturing, retail and health.



Households: 408 Percent: 32.54%

Industrious Country Living

(68% Unreached)

Found in remote towns and villages across the country, Industrious Country Living consists of hard-working couples and families who earn their living from manufacturing, construction, retail and wholesale trades and home businesses. They're predominantly white, high school educated and owners of relatively new homes. They earn respectable incomes with one in three households earning more than \$75,000 per year.



Households: 294 Percent: 23,44%

Family Convenience

(64% Unreached)

Family Convenience is a collection of sprawling families living in remote towns and military bases. Most of the households contain dual-income couples working at skilled blue-collar jobs in manufacturing and construction as well as in the military. Service families are six times as likely to live here than the general population. Despite moderate educations, the adults in this segment earn upper-middle incomes.



Households: 122 Percent: 9.73%

Churchscape: Religious Indicators

SPIRITUALITY INDICATOR	MI RING	RING %
Active Evangelical HHlds	146	11.64%
Inactive Evangelical HHlds	278	22.13%
# New Ministries/Churches Needed	1	