# **Location Composition**

Category	0-3 MI	3-7 MI	7-10 MI
2010 Population	3,048	23,104	47,612
2010 Households	1,098	9,383	19,207
2010 Group Quarters	308	966	605

Missionscape:	Cultural	Bridges
---------------	----------	---------

Cultural Bridge	#HHIds	%HHlds
Home Personal Computer-HH Own	690	63%
McDonald's	597	54%
Watching Diet (Health/Weight)-Presently	564	51%
Controlling Diet		
Reading Books	558	51%
Non-Presc-For Regular Headaches	512	47%
Heartburn/Indigestion Aids/Anti-Nausea-Use	481	44%
Urban Contemporary	475	43%

### Getting Involved

- --

This mission site is located in the Region 2: Central Coast of the Baptist State Convention of North Carolina. For more information about this need, contact: Shirley Sells

(ssells@ncbaptist.org)

#### NOTES:

The Location Summary identifies the center of the smallest ring in the map above. The location data provides various types of identification to better describe the location. The GIS data can be used to map the location in Google maps or Google Earth.

The numbers in the Evangelscape communicate the most compelling reasons why this community needs churches and believers to intercede in missional prayer and activity. This community needs eternal transformation that only comes by way of the gospel and the working of the Holy Spirit.

Churchscape indicators reveal a snapshot of the extent of evangelical presence in the focus community.

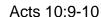
Location Composition: Listed are the total number of people and the total number of households corresponding to each of the three bands indicated on the map on page one.

Cultural bridges are those characteristics that could be used to build relationships with people in the lifestyle group. Various activities, interests, or opinions represented among the consumer behavior characteristics of the lifestyle group offer ways for believers to build relationships with people in the lifestyle group and through that relationship impact them for Christ.

# Reaching Battleboro, NC

# **MISSION SITE DIGEST**

# Inside Location 1 Communities 2 Evangelscape 2 Lifestyles 3 Churchscape 3 Composition 4 Missionscape 4

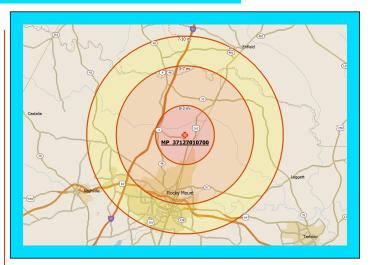


4

Notes

During the night a vision appeared to Paul: a Macedonian man was standing and with pleading him. "Cross over to Macedonia and help us!" After he had seen the vision, we immediately made efforts to set out for Macedonia, concluding that God had called us to evangelize them.





This location has been identified as one of the areas in North Carolina in need of new ministries or new churches. This report has been written to assist you in gaining an understanding of where God has gathered concentrations of people in need of Him in order that your church can focus your efforts and resources where He is at work and the need is greatest. May this report assist your church in hearing God's invitation to join Him where He is calling.

# **Location Summary**

Central Street Address 1000 W Battleboro Ave

Zip Code 27809

State Region 2: Central Coast

GIS Latitude 36.053970
GIS Longitude -77.768620
Sitescape Category Townscape
Sitescape Group Small Towns



# Top Community Types

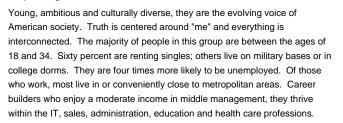


Households: 556 Percent: 50.59%

#### **Urban Communities**

The people are poor, struggling and largely single. Some are single parents with large families. Unemployment is double the national average. For the minority families in Urban Communities, struggling to balance priorities and budgets in a climate of institutional prejudice creates a lack of stability and control. Residing within major metropolitan cities and towns, most households live in apartments. Those who drive choose economy, import, and domestic cars or small trucks. This group finds employment within food and health services, education, retail, and the entertainment industry.

# **Aspiring Communities**



#### Households: 421 Percent: 38.31%



Households: 46 Percent: 4.19%

# **Country Communities**

Land, family and community are central to the day-to-day lives of the people. They work hard to provide a steady, peaceful family life through farming, agriculture, education, mining and service industries. With low levels of education, these primarily white family households earn wages in the lower middle income bracket. Residents live in single-family homes, mobile homes or trailers in rural tracts and neighborhoods. Pickup trucks, sedans and compact cars are the most common vehicles of choice. More than two-thirds are middle-aged households who do not have children living at home.

Evangelscape: Spiritual Indicators

SPIRITUALITY INDICATOR	BAND HHLDS	BAND %
Unreached	775	70.62%
Religious but NOT Evangelical	284	25.89%
Spiritual but NOT Evangelical	71	6.5%
Non-Evangelical but NOT Interested	422	38.48%

# Top Lifestyle Segments

# Minority Metro Communities

(74% Unreached)

Minority Metro Communities reflects the nation's growing African-American middle class. With nearly three-quarters of the residents African-American and half the households earning more than \$50,000, this cluster is a testament to high educational achievement and professional employment among African-Americans. Concentrated in inner-ring suburbs, these households earn above-average incomes from a mix of service industry and white-collar jobs.



Households: 421 Percent: 38.31%

### African-American Neighborhoods (70% Unreached)

Young, working-class city dwellers make up African-American Neighborhoods. About three-quarters of the households are African-American and one in four adults is under 35 years old. This is an economically challenged area characterized by relatively high unemployment, low educational levels and single-parent families. A majority of residents have completed high school or some college, and most are earning their paychecks through jobs in health, education and food service.



Households: 362 Percent: 32.94%

#### **New Generation Activists**

(67% Unreached)

Concentrated in the nation's inner cities, New Generation Activists is often the first home-on-their-own cluster for young singles and single-parent families. More than a third of the households are under 35 years old and nearly nine out of 10 are single. This segment reflects a majority minority populace with high numbers of Hispanics and African Americans. With their modest educations and high unemployment rate, households earn about half the national average.



Households: 121 Percent: 11.01%

## Churchscape: Religious Indicators

SPIRITUALITY INDICATOR	MI RING	RING %
Active Evangelical HHlds	152	13.86%
Inactive Evangelical HHlds	171	15.60%