### Location Composition

Category	0-3 MI	3-7 MI	7-10 MI
2010 Population	4,382	13,074	28,049
2010 Households	1,642	4,445	9,790
2010 Group Quarters	58	1,446	4,014

#### Missionscape: Cultural Bridges

Cultural Bridge	#HHIds	%HHIds
Home Personal Computer-HH Own	1,207	74%
McDonald's	931	57%
Reading Books	854	52%
Non-Presc-For Regular Headaches	822	50%
Watching Diet (Health/Weight)-Presently	816	50%
Controlling Diet		
Heartburn/Indigestion Aids/Anti-Nausea-Use	803	49%
HH Uses Computer For Internet/E-mail	751	46%

#### Getting Involved

#### NOTES:

This mission site is located in the Pee Dee Country of the South Carolina Baptist Convention. For more information about this need, contact the regional Church Planting Strategist: Daryl Price (darylprice@scbaptist. org) The Location Summary identifies the center of the smallest ring in the map above. The location data provides various types of identification to better describe the location. The GIS data can be used to map the location in Google maps or Google Earth.

The numbers in the Evangelscape communicate the most compelling reasons why this community needs churches and believers to intercede in missional prayer and activity. This community needs eternal transformation that only comes by way of the gospel and the working of the Holy Spirit.

Churchscape indicators reveal a snapshot of the extent of evangelical presence in the focus community.

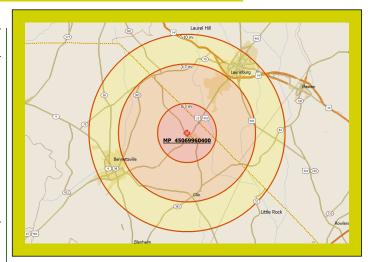
Location Composition: Listed are the total number of people and the total number of households corresponding to each of the three bands indicated on the map on page one.

Cultural bridges are those characteristics that could be used to build relationships with people in the lifestyle group. Various activities, interests, or opinions represented among the consumer behavior characteristics of the lifestyle group offer ways for believers to build relationships with people in the lifestyle group and through that relationship impact them for Christ.

#### Reaching McColl, SC

# **MISSION SITE DIGEST**





#### Acts 10:9-10

During the night a vision appeared to Paul: a Macedonian man was standing and pleading with him. "Cross over to help Macedonia and us!" After he had the vision, immediately efforts to set out Macedonia, conclu that God had calle to evangelize them

for Contextual Ministru

www.iicm.net

This location has been identified as one of the areas in South Carolina in need of new ministries or new churches. This report has been written to assist you in gaining an understanding of where God has gathered concentrations of people in need of Him in order that your church can focus your efforts and resources where He is at work and the need is greatest. May this report assist your church in hearing God's invitation to join Him where He is calling.

#### Location Summary

us!" After he had seen the vision. we	Central Street Address	219-241 N Main St
immediately made	Zip Code	29570
efforts to set out for Macedonia, concluding	State Region	Pee Dee Country
that God had called us to evangelize them.	GIS Latitude	34.673570
	GIS Longitude	-79.554230
In partnership with:	Sitescape Category	Townscape
	Sitescape Group	Small Towns

South Carolina Baptist Convention

# **Top Lifestyle Segments**

#### Grass-roots Living

Located in rural villages and aging industrial towns throughout the Midwest and South, Grass-roots Living consists of a racially diverse mix of couples, families and divorced men and women living in lower-middle-class circumstances. Educational levels are low, and nearly a guarter of households did not finish high school. Those still in the workforce tend to have low-paying jobs in manufacturing, construction or agriculture.

## **Minority Metro Communities**

Minority Metro Communities reflects the nation's growing African-American middle class. With nearly three-quarters of the residents African-American and half the households earning more than \$50,000, this cluster is a testament to high educational achievement and professional employment among African-Americans. Concentrated in inner-ring suburbs, these households earn above-average incomes from a mix of service industry and white-collar jobs.

Households: 380 Percent: 23.17%

#### Steadfast Conservatives

A quietly aging cluster, Steadfast Conservatives is home to mature singles and couples living in midscale urban neighborhoods. Households tend to be white, high school-educated and middle class. Many have begun to empty-nest or seniority of many residents does have benefits in the workplace. They earn middle class incomes from skilled jobs in manufacturing, retail and health.

are already filled with couples and singles aged 65 years or older. The

The people are poor, struggling and largely single. Some are single parents with large families. Unemployment is double the national average. For the minority families in Urban Communities, struggling to balance priorities and budgets in a climate of institutional prejudice creates a lack of stability and control. Residing within major metropolitan cities and towns, most households live in apartments. Those who drive choose economy, import, and domestic cars or small trucks. This group finds employment within food and health services, education, retail, and the entertainment industry.

builders who enjoy a moderate income in middle management, they thrive

within the IT, sales, administration, education and health care professions.

Households: 191 Percent: 11.65%

### Evangelscape: Spiritual Indicators

SPIRITUALITY INDICATOR	BAND HHLDS	BAND %
Unreached	1,129	68.73%
Religious but NOT Evangelical	307	18.68%
Spiritual but NOT Evangelical	168	10.21%
Non-Evangelical but NOT Interested	663	40.4%

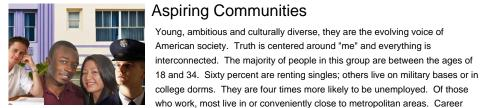
Urban Communities

# Working Communities

Top Community Types

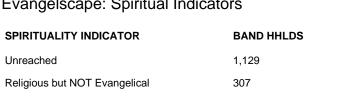
Most residents are high school educated; some have even been to college. Their education affords them lower middle incomes through blue collar jobs in manufacturing, construction, health services, retail, wholesale and food service that provide a stable household economy supporting personal and family pursuits in everyday life. This ethnically diverse mix of single and married homeowners dwells in densely populated areas and small-town suburbs. Adherence to traditional family values and resistance to authority are key aspects of their psychological nature.









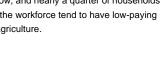




Households: 245 Percent: 14.94%

### Churchscape: Religious Indicators

SPIRITUALITY INDICATOR	MI RING	RING %
Active Evangelical HHlds	369	22.46%
Inactive Evangelical HHIds	143	8.72%



(70% Unreached)

(74% Unreached)

(69% Unreached)



