Composition of Zipcode 29056

Category	Zip Code
2010 Population	2,357
2010 Households	784
2010 Group Quarters	113

Missionscape: Cultural Bridges

NOTES:

Cultural Bridge	#HHIds	%HHIds
Home Personal Computer-HH Own	509	65%
McDonald's	448	57%
Watching Diet (Health/Weight)-Presently	419	53%
Controlling Diet		
Urban Contemporary	382	49%
Reading Books	371	47%
Heartburn/Indigestion Aids/Anti-Nausea-Use	364	46%
Non-Presc-For Regular Headaches	356	45%

Getting Informed

More zip information may be found on the MissionalCorps.org website and more specific data for each lifestyle segment may be accessed at the SCBC Missional Resources web page.

Getting Involved

To learn more about this location, please contact Daryl Price (darylprice@scbaptist.org) The Communities Summary identifies the top three types of communities in the zip code, the number of households, and the percent of the zip code. Communities are comprised of multiple lifestyle segments.

The Lifestyle Summary identifies the top six lifestyle segments in the zip code, the number of households, percent of the zip code households, and the percent of households that are unreached. Lifestyle Segments are individual groups of people with similar living preferences and patterns

The numbers in the Evangelscape communicate the most compelling reasons why this community needs churches and believers to intercede in missional prayer and activity. This community needs eternal transformation that only comes by way of the gospel and the working of the Holy Spirit.

Churchscape indicators reveal a snapshot of the extent of evangelical presence in the focus community.

Location Composition: Listed are the total number of people and the total number of households in the county.

Cultural bridges are those characteristics that could be used to build relationships with people in the lifestyle group. Various activities, interests, or opinions represented among the consumer behavior characteristics of the lifestyle group offer ways for believers to build relationships with people in the lifestyle group and through that relationship impact them for Christ.

Reaching Greeleyville, SC

MISSIONAL ZIPCODE DIGEST

Zipcode 29056 Community Types

Inside	
Community Types	1
Lifestyle Segments	2
Spiritual Indicators	2
Religious Indicators	3
Zip Composition	4
Cultural Bridges	4
Notes	4

Rev. 5:9

And they sang a new

song, saying: "You are

worthy to take the scroll

and to open its seals,

slain, and with your

tribe

were

because vou

every


and nation."



Households: 425 Percent: 54.21%



Households: 264 Percent: 33.67%



Households: 66 Percent: 8.42%







Urban Communities

The people are poor, struggling and largely single. Some are single parents with large families; most have below-average incomes. Unemployment is double the national average. For the African-American and Hispanic families in Urban Communities, struggling to balance priorities and budgets in a climate of institutional prejudice creates a lack of stability and control. Residing within major metropolitan cities and towns, most households live

Aspiring Communities

in apartments.

Young, ambitious and culturally diverse, they are the evolving voice of American society. In Aspiring Communities, truth is centered around "me" and everything is interconnected. The majority of people in this group are between the ages of 18 - 34. Sixty percent are renting singles; others live on military bases or in college dorms. Members of Aspiring Communities are four times more likely to be unemployed. Of those who work, most live in or conveniently close to metropolitan areas.

Country Communities

Land, family and community are central to the day-to-day lives of the people in these farming and mining communities. They work hard to provide a steady, peaceful family life through farming, agriculture, education, mining and service industries. With low levels of education, these primarily white family households earn wages in the lower middle income bracket. Residents live in single-family homes, mobile homes or trailers in rural tracts and neighborhoods.

South Carolina Baptist Convention

© Copyright 2012 by IICM and its data suppliers.

(68% Unreached)

(74% Unreached)

Top Lifestyle Segments in Zipcode 29056



Households: 348 Percent: 44.39%

Struggling City Centers

Struggling City Centers consists of very low-income households living in city neighborhoods. Home to the highest concentration of African-Americans in the nation-nearly 90 percent of all households-the cluster faces hard economic challenges. One-third of households haven't finished high school, with a similar percentage containing single-parent families. One in five adults are

under 35 years old and the median household income is only half the national average.

Minority Metro Communities

Minority Metro Communities reflects the nation's growing African-American middle class. With nearly three-quarters of the residents African-American and half the households earning more than \$50,000, this cluster is a testament to high educational achievement and professional employment among African-Americans. Concentrated in inner-ring suburbs, these households earn above-average incomes from a mix of service industry and white-collar jobs.

Households: 264 Percent: 33.67%



Households: 77

Percent: 9.82%

African-American Neighborhoods (70% Unreached)

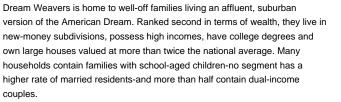
Young, working-class city dwellers make up African-American Neighborhoods. About three-quarters of the households are African-American and one in four adults is under 35 years old. This is an economically challenged area characterized by relatively high unemployment, low educational levels and single-parent families. A majority of residents have completed high school or some college, and most are earning their paychecks through jobs in health, education and food service. Coal and Crops

(61% Unreached)

Coal and Crops comes by its name honestly. The households of this rural cluster work primarily in the mining and farming industries. Found in sparsely populated areas throughout the Midwest and South, this cluster is characterized by low-income families and single households living in small, racially mixed hamlets. More than one-quarter of the residents never completed high school, the median household incomes are nearly 40 percent below the U.S. average.

Dream Weavers

(72% Unreached)



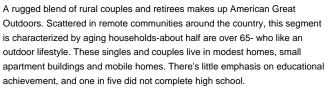
Households: 16 Percent: 2.04%

Households: 66

Percent: 8.42%

American Great Outdoors

(64% Unreached)



Households: 13 Percent: 1.66%

Evangelscape: Spiritual Indicators

SPIRITUALITY INDICATOR	ZIP HHLDS	ZIP %
Unreached	545	69.56%
Religious but NOT Evangelical	216	27.5%
Spiritual but NOT Evangelical	31	3.96%
Non-Evangelical but NOT Interested	318	40.59%

Churchscape: Religious Indicators

SPIRITUALITY INDICATOR	ZIP	ZIP %
Active Evangelical HHlds	157	20.04%
Inactive Evangelical HHlds	82	10.40%