Location Composition

Category	0-1.5 MI	1.5-3 MI	3-7 MI
2010 Population	7,879	32,565	140,480
2010 Households	3,130	13,125	58,861
2010 Group Quarters	105	1,471	3,833

#HHIds	%HHlds
1,889	60%
1,631	52%
1,586	51%
1,529	49%
1,468	47%
1,379	44%
1,367	44%
	1,889 1,631 1,586 1,529 1,468 1,379

Getting Involved

This mission site is located in the North Central Region of the Alabama State Board of Missions. For more information about this need, contact the regional Church Planting Strategist: Otis Corbitt @alsbom.org)

NOTES:

The Location Summary identifies the center of the smallest ring in the map above. The location data provides various types of identification to better describe the location. The GIS data can be used to map the location in Google maps or Google Earth.

The numbers in the Evangelscape communicate the most compelling reasons why this community needs churches and believers to intercede in missional prayer and activity. This community needs eternal transformation that only comes by way of the gospel and the working of the Holy Spirit.

Churchscape indicators reveal a snapshot of the extent of evangelical presence in the focus community.

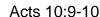
Location Composition: Listed are the total number of people and the total number of households corresponding to each of the three bands indicated on the map on page one.

Cultural bridges are those characteristics that could be used to build relationships with people in the lifestyle group. Various activities, interests, or opinions represented among the consumer behavior characteristics of the lifestyle group offer ways for believers to build relationships with people in the lifestyle group and through that relationship impact them for Christ.

Reaching Birmingham, Alabama

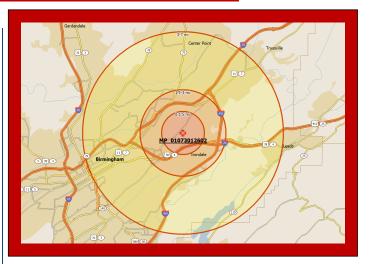
MISSION SITE DIGEST

Inside	
Location	1
Communities	2
Evangelscape	2
Lifestyles	3
Churchscape	3
Composition	4
Missionscape	4
Notes	4



During the night a vision appeared to Paul: a Macedonian man was standing and with pleading him. "Cross over to Macedonia and help us!" After he had seen the vision, we immediately made efforts to set out for Macedonia, concluding that God had called us to evangelize them.





This location has been identified as one of the areas in Alabama in need of new ministries or new churches. This report has been written to assist you in gaining an understanding of where God has gathered concentrations of people in need of Him in order that your church can focus your efforts and resources where He is at work and the need is greatest. May this report assist your church in hearing God's invitation to join Him where He is calling.

Location Summary

Central Street Address 763-899 Ruffner Rd

Zip Code 35210

State Region North Central Region

GIS Latitude 33.551170

GIS Longitude -86.697070

Sitescape Category Suburbscape
Sitescape Group Medium Suburbs



Top Community Types

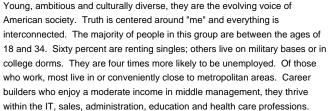


Households: 1,941 Percent: 61.99%

Urban Communities

The people are poor, struggling and largely single. Some are single parents with large families. Unemployment is double the national average. For the minority families in Urban Communities, struggling to balance priorities and budgets in a climate of institutional prejudice creates a lack of stability and control. Residing within major metropolitan cities and towns, most households live in apartments. Those who drive choose economy, import, and domestic cars or small trucks. This group finds employment within food and health services, education, retail, and the entertainment industry.

Aspiring Communities Young, ambitious and culturally diver



Households: 647 Percent: 20.66%



Households: 443 Percent: 14.15%

Working Communities

Most residents are high school educated; some have even been to college. Their education affords them lower middle incomes through blue collar jobs in manufacturing, construction, health services, retail, wholesale and food service that provide a stable household economy supporting personal and family pursuits in everyday life. This ethnically diverse mix of single and married homeowners dwells in densely populated areas and small-town suburbs. Adherence to traditional family values and resistance to authority are key aspects of their psychological nature.

Top Lifestyle Segments

African-American Neighborhoods (70% Unreached)

Young, working-class city dwellers make up African-American Neighborhoods. About three-quarters of the households are African-American and one in four adults is under 35 years old. This is an economically challenged area characterized by relatively high unemployment, low educational levels and single-parent families. A majority of residents have completed high school or some college, and most are earning their paychecks through jobs in health, education and food service.



Households: 1,503 Percent: 48%

Minority Metro Communities

(74% Unreached)

Minority Metro Communities reflects the nation's growing African-American middle class. With nearly three-quarters of the residents African-American and half the households earning more than \$50,000, this cluster is a testament to high educational achievement and professional employment among African-Americans. Concentrated in inner-ring suburbs, these households earn above-average incomes from a mix of service industry and white-collar jobs.



Households: 647 Percent: 20.66%

Steadfast Conservatives

(69% Unreached)

A quietly aging cluster, Steadfast Conservatives is home to mature singles and couples living in midscale urban neighborhoods. Households tend to be white, high school-educated and middle class. Many have begun to empty-nest or are already filled with couples and singles aged 65 years or older. The seniority of many residents does have benefits in the workplace. They earn middle class incomes from skilled jobs in manufacturing, retail and health.



Households: 420 Percent: 13.41%

Evangelscape: Spiritual Indicators

SPIRITUALITY INDICATOR	BAND HHLDS	BAND %
Unreached	2,204	70.43%
Religious but NOT Evangelical	908	29.02%
Spiritual but NOT Evangelical	128	4.08%
Non-Evangelical but NOT Interested	1,187	37.94%

Churchscape: Religious Indicators

SPIRITUALITY INDICATOR	MI RING	RING %
Active Evangelical HHlds	697	22.27%
Inactive Evangelical HHlds	229	7.32%