Composition of Zipcode 36075

Category	Zip Code
2010 Population	1,831
2010 Households	666
2010 Group Quarters	0

Missionscape: Cultural Bridges

NOTES

Cultural Bridge	#HHIds	%HHIds
Home Personal Computer-HH Own	431	65%
McDonald's	382	57%
Watching Diet (Health/Weight)-Presently	365	55%
Controlling Diet		
Urban Contemporary	352	53%
Reading Books	319	48%
Heartburn/Indigestion Aids/Anti-Nausea-Use	312	47%
Non-Presc-For Regular Headaches	300	45%

Getting Informed

More zip information may be found on the MissionalCorps.org website and more specific data for each lifestyle segment may be accessed at the ALSBOM Missional Resources web page.

Getting Involved

To contact us or learn more about church planting in your area, please go to our website: www.alsbom.org/churchplanting

The Communities Summary identifies the top three types of communities in the zip code, the number of households, and the percent of the zip code. Communities are comprised of multiple lifestyle segments. The Lifestyle Summary identifies the top six lifestyle segments in the zip code, the number of

households, percent of the zip code households, and the percent of households that are unreached. Lifestyle Segments are individual groups of people with similar living preferences and patterns

The numbers in the Evangelscape communicate the most compelling reasons why this community needs churches and believers to intercede in missional prayer and activity. This community needs eternal transformation that only comes by way of the gospel and the working of the Holy Spirit.

Churchscape indicators reveal a snapshot of the extent of evangelical presence in the focus community.


Location Composition: Listed are the total number of people and the total number of households in the county.

Cultural bridges are those characteristics that could be used to build relationships with people in the lifestyle group. Various activities, interests, or opinions represented among the consumer behavior characteristics of the lifestyle group offer ways for believers to build relationships with people in the lifestyle group and through that relationship impact them for Christ.

Reaching Shorter, Alabama

MISSIONAL ZIPCODE DIGEST

Zipcode 36075 Community Types



Rev. 5:9

And they sang a new

song, saying: "You are

worthy to take the scroll

and to open its seals,

tribe

were

because vou

every

and nation."



Households: 417 Percent: 62.61%

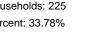


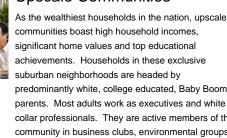
Households: 225 Percent: 33.78%



Households: 21 Percent: 3.15%









Alabama Baptist Convention State Board of Missions This resource is made possible by gifts of Alabama Baptists through the Cooperative Program.

in apartments.

Urban Communities

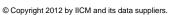
The people are poor, struggling and largely single. Some are single parents with large families; most have below-average incomes. Unemployment is double the national average. For the African-American and Hispanic families in Urban Communities, struggling to balance priorities and budgets in a climate of institutional prejudice creates a lack of stability and control. Residing within major metropolitan cities and towns, most households live

Aspiring Communities

Young, ambitious and culturally diverse, they are the evolving voice of American society. In Aspiring Communities, truth is centered around "me" and everything is interconnected. The majority of people in this group are between the ages of 18 - 34. Sixty percent are renting singles; others live on military bases or in college dorms. Members of Aspiring Communities are four times more likely to be unemployed. Of those who work, most live in or conveniently close to metropolitan areas.

Upscale Communities

predominantly white, college educated, Baby Boom parents. Most adults work as executives and white collar professionals. They are active members of the community in business clubs, environmental groups and the arts.



Top Lifestyle Segments in Zipcode 36075



Households: 402 Percent: 60.36%

Struggling City Centers

(68% Unreached)

(74% Unreached)

Struggling City Centers consists of very low-income households living in city neighborhoods. Home to the highest concentration of African-Americans in the nation-nearly 90 percent of all households-the cluster faces hard economic challenges. One-third of households haven't finished high school, with a similar percentage containing single-parent families. One in five adults are under 35 years old and the median household income is only half the national average.



Minority Metro Communities

Minority Metro Communities reflects the nation's growing African-American middle class. With nearly three-quarters of the residents African-American and half the households earning more than \$50,000, this cluster is a testament to high educational achievement and professional employment among African-Americans. Concentrated in inner-ring suburbs, these households earn above-average incomes from a mix of service industry and white-collar jobs.

Households: 225 Percent: 33.78%



African-American Neighborhoods (70% Unreached)

Young, working-class city dwellers make up African-American Neighborhoods. About three-guarters of the households are African-American and one in four adults is under 35 years old. This is an economically challenged area characterized by relatively high unemployment, low educational levels and single-parent families. A majority of residents have completed high school or some college, and most are earning their paychecks through jobs in health, education and food service.

Households: 15 Percent: 2.25%

Dream Weavers

Dream Weavers is home to well-off families living an affluent, suburban version of the American Dream. Ranked second in terms of wealth, they live in new-money subdivisions, possess high incomes, have college degrees and own large houses valued at more than twice the national average. Many households contain families with school-aged children-no segment has a higher rate of married residents-and more than half contain dual-income couples

America's Wealthiest

(80% Unreached)

(61% Unreached)

(72% Unreached)

America's Wealthiest consists of the nation's most affluent households found in well established suburban communities. With incomes well above the national average, residents represent both old and new wealth, enjoying very comfortable lifestyles and the finer things in life. These households are more than six times likely to be earning \$250,000 or more. Most of the adults are married, middle aged, college educated and predominantly white.



Households: 14 Percent: 2.1%



Households: 7 Percent: 1.05%

Coal and Crops

Coal and Crops comes by its name honestly. The households of this rural cluster work primarily in the mining and farming industries. Found in sparsely populated areas throughout the Midwest and South, this cluster is characterized by low-income families and single households living in small, racially mixed hamlets. More than one-guarter of the residents never completed high school, the median household incomes are nearly 40 percent below the U.S. average.



Households: 3 Percent: 0.45%

Evangelscape: Spiritual Indicators

SPIRITUALITY INDICATOR	ZIP HHLDS	ZIP %
Unreached	467	70.14%
Religious but NOT Evangelical	191	28.65%
Spiritual but NOT Evangelical	19	2.84%
Non-Evangelical but NOT Interested	280	42.03%

Churchscape: Religious Indicators

SPIRITUALITY INDICATOR	ZIP	ZIP %
Active Evangelical HHlds	187	28.08%
Inactive Evangelical HHIds	12	1.78%