Location Composition

Category	0-3 MI	3-7 MI	7-10 MI
2010 Population	8,199	16,967	10,190
2010 Households	3,845	6,518	4,317
2010 Group Quarters	164	2,696	67

Missionscape: Cultural Bridges		
Cultural Bridge	#HHIds	%HHIds
Home Personal Computer-HH Own	2,707	70%
McDonald's	2,192	57%
HH Uses Computer For Internet/E-mail	2,100	55%
Watching Diet (Health/Weight)-Presently	2,023	53%
Controlling Diet		
Reading Books	2,019	53%
Heartburn/Indigestion Aids/Anti-Nausea-Use	1,919	50%
Non-Presc-For Regular Headaches	1,892	49%

Getting Involved

This mission site is located in the Region 10: Southwest of the Baptist State Convention of North Carolina. For more information about this need, contact: Shirley Sells (ssells@ncbaptist.org)

NOTES:

The Location Summary identifies the center of the smallest ring in the map above. The location data provides various types of identification to better describe the location. The GIS data can be used to map the location in Google maps or Google Earth.

The numbers in the Evangelscape communicate the most compelling reasons why this community needs churches and believers to intercede in missional prayer and activity. This community needs eternal transformation that only comes by way of the gospel and the working of the Holy Spirit.

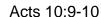
Churchscape indicators reveal a snapshot of the extent of evangelical presence in the focus community.

Location Composition: Listed are the total number of people and the total number of households corresponding to each of the three bands indicated on the map on page one.

Cultural bridges are those characteristics that could be used to build relationships with people in the lifestyle group. Various activities, interests, or opinions represented among the consumer behavior characteristics of the lifestyle group offer ways for believers to build relationships with people in the lifestyle group and through that relationship impact them for Christ.

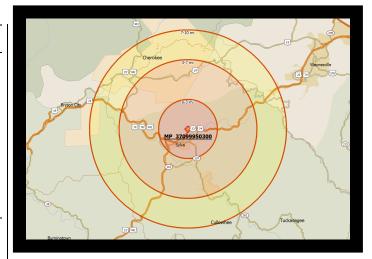
Reaching Sylva, North Carolina

Inside	
Location	1
Communities	2
Evangelscape	2
Lifestyles	3
Churchscape	3
Composition	4
Missionscape	4
Notes	4



During the night a vision appeared to Paul: a Macedonian man was standing and with pleading him. "Cross over to Macedonia and help us!" After he had seen the vision, we immediately made efforts to set out for Macedonia, concluding that God had called us to evangelize them.





This location has been identified as one of the areas in North Carolina in need of new ministries or new churches. This report has been written to assist you in gaining an understanding of where God has gathered concentrations of people in need of Him in order that your church can focus your efforts and resources where He is at work and the need is greatest. May this report assist your church in hearing God's invitation to join Him where He is calling.

Location Summary

Central Street Address 401 Grindstaff Cove Rd

Zip Code 28779

State Region Region 10: Southwest

GIS Latitude 35.378650

GIS Longitude -83.224670 Sitescape Category Townscape

Sitescape Group Small Towns



Top Community Types

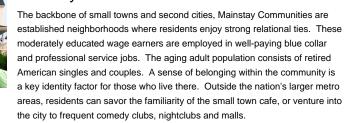


Households: 1,796 Percent: 46.71%

Working Communities

Most residents are high school educated; some have even been to college. Their education affords them lower middle incomes through blue collar jobs in manufacturing, construction, health services, retail, wholesale and food service that provide a stable household economy supporting personal and family pursuits in everyday life. This ethnically diverse mix of single and married homeowners dwells in densely populated areas and small-town suburbs. Adherence to traditional family values and resistance to authority are key aspects of their psychological nature.

Mainstay Communities



Households: 664 Percent: 17.27%



Households: 561 Percent: 14.59%

Country Communities

Land, family and community are central to the day-to-day lives of the people. They work hard to provide a steady, peaceful family life through farming, agriculture, education, mining and service industries. With low levels of education, these primarily white family households earn wages in the lower middle income bracket. Residents live in single-family homes, mobile homes or trailers in rural tracts and neighborhoods. Pickup trucks, sedans and compact cars are the most common vehicles of choice. More than two-thirds are middle-aged households who do not have children living at home.

Evangelscape: Spiritual Indicators

SPIRITUALITY INDICATOR	BAND HHLDS	BAND %
Unreached	2,537	65.98%
Religious but NOT Evangelical	501	13.03%
Spiritual but NOT Evangelical	475	12.36%
Non-Evangelical but NOT Interested	1,561	40.6%

Top Lifestyle Segments

Steadfast Conservatives

(69% Unreached)

A quietly aging cluster, Steadfast Conservatives is home to mature singles and couples living in midscale urban neighborhoods. Households tend to be white, high school-educated and middle class. Many have begun to empty-nest or are already filled with couples and singles aged 65 years or older. The seniority of many residents does have benefits in the workplace. They earn middle class incomes from skilled jobs in manufacturing, retail and health.



Households: 776 Percent: 20.18%

Small-city Endeavors

(67% Unreached)

Small-city Endeavors has a split personality, reflecting the cluster's mix of young and old, singles, families and single parent households. In these diverse working-class communities concentrated primarily in the Midwest, newcomers share blocks with longtime residents, drawn to the affordable housing and short commutes to work. Many of the adults never went beyond high school, and the employment base largely consists of low-wage blue-collar jobs.



Households: 733 Percent: 19.06%

American Great Outdoors

(64% Unreached)

A rugged blend of rural couples and retirees makes up American Great
Outdoors. Scattered in remote communities around the country, this segment
is characterized by aging households-about half are over 65- who like an
outdoor lifestyle. These singles and couples live in modest homes, small
apartment buildings and mobile homes. There's little emphasis on educational
achievement, and one in five did not complete high school.



Households: 402 Percent: 10.46%

Churchscape: Religious Indicators

SPIRITUALITY INDICATOR	MI RING	RING %
Active Evangelical HHlds	492	12.80%
Inactive Evangelical HHlds	816	21.22%