Location Composition

Category	0-3 MI	3-7 MI	7-10 MI
2010 Population	4,988	5,618	6,365
2010 Households	2,006	2,179	2,568
2010 Group Quarters	316	111	89

Missionscape: Cultural Bridges				
Cultural Bridge	#HHIds	%HHlds		
Home Personal Computer-HH Own	1,330	66%		
McDonald's	1,149	57%		
Watching Diet (Health/Weight)-Presently	1,009	50%		
Controlling Diet				
Urban Contemporary	994	50%		
Reading Books	967	48%		
Non-Presc-For Regular Headaches	900	45%		
Heartburn/Indigestion Aids/Anti-Nausea-Use	893	45%		

Getting Involved

This mission site is located in the Region 3: Southeast Coast of the Baptist State Convention of North Carolina. For more information about this need, contact: Shirley Sells (ssells@ncbaptist.org)

NOTES:

The Location Summary identifies the center of the smallest ring in the map above. The location data provides various types of identification to better describe the location. The GIS data can be used to map the location in Google maps or Google Earth.

The numbers in the Evangelscape communicate the most compelling reasons why this community needs churches and believers to intercede in missional prayer and activity. This community needs eternal transformation that only comes by way of the gospel and the working of the Holy Spirit.

Churchscape indicators reveal a snapshot of the extent of evangelical presence in the focus community.

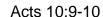
Location Composition: Listed are the total number of people and the total number of households corresponding to each of the three bands indicated on the map on page one.

Cultural bridges are those characteristics that could be used to build relationships with people in the lifestyle group. Various activities, interests, or opinions represented among the consumer behavior characteristics of the lifestyle group offer ways for believers to build relationships with people in the lifestyle group and through that relationship impact them for Christ.

Reaching Elizabethtown, NC

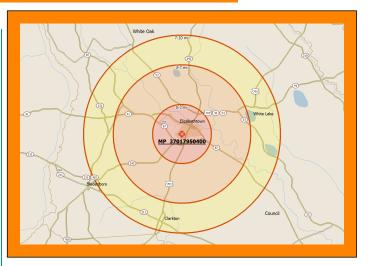
MISSION SITE DIGEST

Inside	
Location	1
Communities	2
Evangelscape	2
Lifestyles	3
Churchscape	3
Composition	4
Missionscape	4
Notes	4



During the night a vision appeared to Paul: a Macedonian man was standing and with pleading him. "Cross over to Macedonia and help us!" After he had seen the vision, we immediately made efforts to set out for Macedonia, concluding that God had called us to evangelize them.





This location has been identified as one of the areas in North Carolina in need of new ministries or new churches. This report has been written to assist you in gaining an understanding of where God has gathered concentrations of people in need of Him in order that your church can focus your efforts and resources where He is at work and the need is greatest. May this report assist your church in hearing God's invitation to join Him where He is calling.

Location Summary

Central Street Address 1000-1004 Roland St

Zip Code 28337

State Region Region 3: Southeast

Coast

GIS Latitude 34.623630
GIS Longitude -78.619470
Sitescape Category Townscape
Sitescape Group Small Towns



Top Community Types

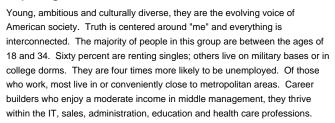


Households: 967 Percent: 48.25%

Urban Communities

The people are poor, struggling and largely single. Some are single parents with large families. Unemployment is double the national average. For the minority families in Urban Communities, struggling to balance priorities and budgets in a climate of institutional prejudice creates a lack of stability and control. Residing within major metropolitan cities and towns, most households live in apartments. Those who drive choose economy, import, and domestic cars or small trucks. This group finds employment within food and health services, education, retail, and the entertainment industry.

Aspiring Communities







Households: 91 Percent: 4.54%

Mainstay Communities

The backbone of small towns and second cities, Mainstay Communities are established neighborhoods where residents enjoy strong relational ties. These moderately educated wage earners are employed in well-paying blue collar and professional service jobs. The aging adult population consists of retired American singles and couples. A sense of belonging within the community is a key identity factor for those who live there. Outside the nation's larger metro areas, residents can savor the familiarity of the small town cafe, or venture into the city to frequent comedy clubs, nightclubs and malls.

Evangelscape: Spiritual Indicators

SPIRITUALITY INDICATOR	BAND HHLDS	BAND %
Unreached	1,427	71.14%
Religious but NOT Evangelical	577	28.76%
Spiritual but NOT Evangelical	94	4.68%
Non-Evangelical but NOT Interested	794	39.57%

Top Lifestyle Segments

Minority Metro Communities

(74% Unreached)

Minority Metro Communities reflects the nation's growing African-American middle class. With nearly three-quarters of the residents African-American and half the households earning more than \$50,000, this cluster is a testament to high educational achievement and professional employment among African-Americans. Concentrated in inner-ring suburbs, these households earn above-average incomes from a mix of service industry and white-collar jobs.



Households: 839 Percent: 41.87%

Struggling City Centers

(68% Unreached)

Struggling City Centers consists of very low-income households living in city neighborhoods. Home to the highest concentration of African-Americans in the nation-nearly 90 percent of all households-the cluster faces hard economic challenges. One-third of households haven't finished high school, with a similar percentage containing single-parent families. One in five adults are under 35 years old and the median household income is only half the national average.



Households: 672 Percent: 33.53%

Getting By

(76% Unreached)

Getting By stands at the bottom rung of the socioeconomic ladder, a financially challenged cluster of young high school-educated and mainly
African-American households where the median income is lowest in the nation. Much of the housing consists of older rowhouses and low-rise apartments worth less than half the national average. Located in dense neighborhoods, these single and single-parent minority households struggle with high unemployment and low paying jobs.



Households: 271 Percent: 13.52%

Churchscape: Religious Indicators

SPIRITUALITY INDICATOR	MI RING	RING %
Active Evangelical HHlds	398	19.84%
Inactive Evangelical HHlds	179	8.95%