Location Composition

Category	0-3 MI	3-7 MI	7-10 MI
2010 Population	5,877	10,500	17,520
2010 Households	2,087	3,352	5,744
2010 Group Quarters	152	543	1,073

Missionscape:	Cultural	Bridges
---------------	----------	---------

Cultural Bridge	#HHIds	%HHlds
Home Personal Computer-HH Own	1,328	64%
McDonald's	1,185	57%
Watching Diet (Health/Weight)-Presently	1,143	55%
Controlling Diet		
Reading Books	1,013	49%
Urban Contemporary	1,004	48%
Heartburn/Indigestion Aids/Anti-Nausea-Use	968	46%
Non-Presc-For Regular Headaches	955	46%

Getting Involved

. . . .

This mission site is located in the Region 3: Southeast Coast of the Baptist State Convention of North Carolina. For more information about this need, contact: Shirley Sells (ssells@ncbaptist.org)

NOTES:

The Location Summary identifies the center of the smallest ring in the map above. The location data provides various types of identification to better describe the location. The GIS data can be used to map the location in Google maps or Google Earth.

The numbers in the Evangelscape communicate the most compelling reasons why this community needs churches and believers to intercede in missional prayer and activity. This community needs eternal transformation that only comes by way of the gospel and the working of the Holy Spirit.

Churchscape indicators reveal a snapshot of the extent of evangelical presence in the focus community.

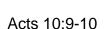
Location Composition: Listed are the total number of people and the total number of households corresponding to each of the three bands indicated on the map on page one.

Cultural bridges are those characteristics that could be used to build relationships with people in the lifestyle group. Various activities, interests, or opinions represented among the consumer behavior characteristics of the lifestyle group offer ways for believers to build relationships with people in the lifestyle group and through that relationship impact them for Christ.

Reaching Fairmont, NC

MISSION SITE DIGEST

Inside Location 1 Communities 2 Evangelscape 2 Lifestyles 3 Churchscape 3 Composition 4 Missionscape 4

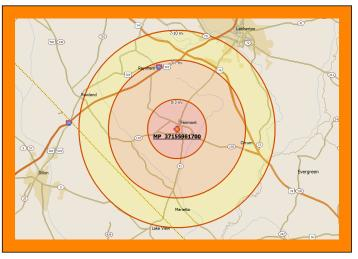


4

Notes

During the night a vision appeared to Paul: a Macedonian man was standing and with pleading him. "Cross over to Macedonia and help us!" After he had seen the vision, we immediately made efforts to set out for Macedonia, concluding that God had called us to evangelize them.





This location has been identified as one of the areas in North Carolina in need of new ministries or new churches. This report has been written to assist you in gaining an understanding of where God has gathered concentrations of people in need of Him in order that your church can focus your efforts and resources where He is at work and the need is greatest. May this report assist your church in hearing God's invitation to join Him where He is calling.

Location Summary

Central Street Address 600 Phillips St

Zip Code 28340

State Region Region 3: Southeast

Coast

GIS Latitude 34.504360
GIS Longitude -79.123180
Sitescape Category Townscape
Sitescape Group Small Towns



Top Community Types

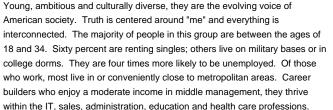


Households: 1,186 Percent: 56.8%

Urban Communities

The people are poor, struggling and largely single. Some are single parents with large families. Unemployment is double the national average. For the minority families in Urban Communities, struggling to balance priorities and budgets in a climate of institutional prejudice creates a lack of stability and control. Residing within major metropolitan cities and towns, most households live in apartments. Those who drive choose economy, import, and domestic cars or small trucks. This group finds employment within food and health services, education, retail, and the entertainment industry.

Aspiring Communities



Households: 639 Percent: 30.6%



Households: 168 Percent: 8.05%

Country Communities

Land, family and community are central to the day-to-day lives of the people. They work hard to provide a steady, peaceful family life through farming, agriculture, education, mining and service industries. With low levels of education, these primarily white family households earn wages in the lower middle income bracket. Residents live in single-family homes, mobile homes or trailers in rural tracts and neighborhoods. Pickup trucks, sedans and compact cars are the most common vehicles of choice. More than two-thirds are middle-aged households who do not have children living at home.

Evangelscape: Spiritual Indicators

SPIRITUALITY INDICATOR	BAND HHLDS	BAND %
Unreached	1,423	68.2%
Religious but NOT Evangelical	544	26.09%
Spiritual but NOT Evangelical	66	3.15%
Non-Evangelical but NOT Interested	873	41.83%

Top Lifestyle Segments

Struggling City Centers

(68% Unreached)

Struggling City Centers consists of very low-income households living in city neighborhoods. Home to the highest concentration of African-Americans in the nation-nearly 90 percent of all households-the cluster faces hard economic challenges. One-third of households haven't finished high school, with a similar percentage containing single-parent families. One in five adults are under 35 years old and the median household income is only half the national average



Households: 1,068 Percent: 51.15%

Minority Metro Communities

(74% Unreached)

Minority Metro Communities reflects the nation's growing African-American middle class. With nearly three-quarters of the residents African-American and half the households earning more than \$50,000, this cluster is a testament to high educational achievement and professional employment among African-Americans. Concentrated in inner-ring suburbs, these households earn above-average incomes from a mix of service industry and white-collar jobs.



Households: 639 Percent: 30.6%

Native Americana

(49% Unreached)

More than half the households in Native Americana are Native American, and primarily consist of young low-income families living in small towns in the Western states. In these isolated communities, most residents live in low-income housing with one in five owning a mobile home. Their median household income is nearly 40 percent below the U.S. average, with the unemployment rate running high. Few residents have completed college.



Households: 168 Percent: 8.05%

Churchscape: Religious Indicators

SPIRITUALITY INDICATOR	MI RING	RING %
Active Evangelical HHlds	354	16.97%
Inactive Evangelical HHlds	310	14.86%