Composition of Zipcode 28528

Category	Zip Code
2010 Population	610
2010 Households	258
2010 Group Quarters	0

Missionscape: Cultural Bridges

NOTES

Cultural Bridge	#HHIds	%HHIds
Home Personal Computer-HH Own	206	80%
HH Uses Computer For Internet/E-mail	165	64%
Watching Diet (Health/Weight)-Presently	149	58%
Controlling Diet		
McDonald's	144	56%
Reading Books	142	55%
Non-Presc-For Regular Headaches	135	53%
Voted in fed/state/local election	132	51%

Getting Informed

More zip information may be found on the MissionalCorps.org website and more specific data for each lifestyle segment may be accessed at the BCNC Missional Resources web page.

Getting Involved

To learn more about this location, please contact Shirley Sells (ssells@ncbaptist.org).

lifestyle segments. The Lifestyle Summary identifies the top six lifestyle segments in the zip code, the number of households, percent of the zip code households, and the percent of households that are

unreached. Lifestyle Segments are individual groups of people with similar living preferences and patterns

The Communities Summary identifies the top three types of communities in the zip code, the

number of households, and the percent of the zip code. Communities are comprised of multiple

The numbers in the Evangelscape communicate the most compelling reasons why this community needs churches and believers to intercede in missional prayer and activity. This community needs eternal transformation that only comes by way of the gospel and the working of the Holy Spirit.

Churchscape indicators reveal a snapshot of the extent of evangelical presence in the focus community.

Location Composition: Listed are the total number of people and the total number of households in the county.

Cultural bridges are those characteristics that could be used to build relationships with people in the lifestyle group. Various activities, interests, or opinions represented among the consumer behavior characteristics of the lifestyle group offer ways for believers to build relationships with people in the lifestyle group and through that relationship impact them for Christ.

Reaching Gloucester, NC

MISSIONAL ZIPCODE DIGEST

Zipcode 28528 Community Types



Notes

Rev. 5:9

And they sang a new

song, saying: "You are

worthy to take the scroll

and to open its seals,

because vou

every

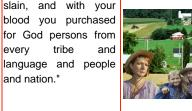
and nation."



Households: 106 Percent: 41.09%



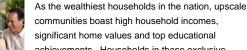
Households: 73 Percent: 28.29%



were

Households: 61 Percent: 23.64%

In partnership with: A Intercultural Institute lor Contextual Ministry www.iicm.net



Upscale Communities

significant home values and top educational achievements. Households in these exclusive suburban neighborhoods are headed by predominantly white, college educated, Baby Boom parents. Most adults work as executives and white collar professionals. They are active members of the community in business clubs, environmental groups and the arts.

Working Communities

Most residents of Working Communities are high school educated. Some have even been to college. Their education affords them lower middle incomes through blue collar jobs in manufacturing, construction, health services, retail, wholesale and food service. These jobs provide a stable household economy supporting personal and family pursuits in everyday life. This ethnically diverse mix of single and married homeowners dwells in densely populated areas and small-town suburbs.

Country Communities

Land, family and community are central to the day-to-day lives of the people in these farming and mining communities. They work hard to provide a steady, peaceful family life through farming, agriculture, education, mining and service industries. With low levels of education, these primarily white family households earn wages in the lower middle income bracket. Residents live in single-family homes, mobile homes or trailers in rural tracts and neighborhoods.



© Copyright 2013 by IICM and its data suppliers.

Working Rural Communities

Top Lifestyle Segments in Zipcode 28528



Urban Commuter Families

Not all families have fled the nation's cities for the far-out suburbs. In Urban Commuter Families, Baby Boomer families and couples are content to live in comfortable, single detached homes in city neighborhoods on the metro fringe. Many of these upscale, college-educated households contain dual-income couples who put in long hours as professionals and managers in retail, health care and education services.

Households: 106 Percent: 41.09%

(61% Unreached)

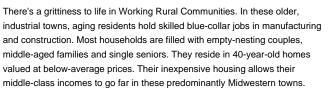
(67% Unreached)

Far beyond the nation's beltways in tiny towns and isolated villages, the households of Hardy Rural Families are thriving. Predominantly white and middle-class, these older Americans have crafted rustic lifestyles in older single-family houses and mobile homes. Most of the households comprise married couples with a single wage earner who are high school educated and have blue-collar jobs in agriculture, construction and transportation. I

Professional Urbanites is a haven for aging singles and couples, an upper-middle-class retirement oasis in the metropolitan sprawl. With most residents over the age of 65, these households have already empty-nested, with their children having gone off to college and work. The adults in this cluster boast college degrees with above-average incomes as white-collar professionals and managers in retail, education and health care.

(60% Unreached)

(72% Unreached)





Page 3

Households: 32 Percent: 12.4%

Households: 18

Percent: 6.98%



Households: 56 Percent: 21.71%

Steadfast Conservatives

(69% Unreached)

A quietly aging cluster, Steadfast Conservatives is home to mature singles and couples living in midscale urban neighborhoods. Households tend to be white, high school-educated and middle class. Many have begun to empty-nest or are already filled with couples and singles aged 65 years or older. The seniority of many residents does have benefits in the workplace. They earn middle class incomes from skilled jobs in manufacturing, retail and health.

Households: 41 Percent: 15.89%

Rural Southern Living

Professional Urbanites

(59% Unreached)

Scattered in sparsely settled communities across the South, the households in Rural Southern Living consist of young, predominantly white couples and families with lower-middle-class lifestyles. No segment has more residents living in mobile homes with more than half the households living in manufactured housing. The adults are high school educated and work at blue-collar jobs in manufacturing, construction and transportation.



Households: 5 Percent: 1.94%

Evangelscape: Spiritual Indicators

SPIRITUALITY INDICATOR	ZIP HHLDS	ZIP %
Unreached	169	65.35%
Religious but NOT Evangelical	39	14.95%
Spiritual but NOT Evangelical	33	12.97%
Non-Evangelical but NOT Interested	97	37.43%

Churchscape: Religious Indicators

SPIRITUALITY INDICATOR	ZIP	ZIP %
Active Evangelical HHlds	36	14.12%
Inactive Evangelical HHIds	53	20.53%